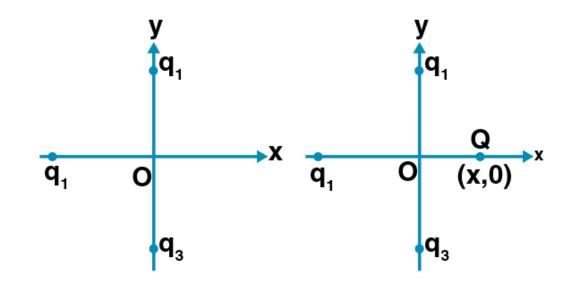


# **Multiple Choice Questions I**

1.1. In figure, two positive charges  $q_2$  and  $q_3$  fixed along the y axis, exert a net electric force in the +x direction on a charge q1 fixed along the x axis. If a positive charge Q is added at (x,0) the force on  $q_1$ 



a) shall increase along the positive x-axis

b) shall decrease along the positive x-axis

c) shall point along the negative x-axis

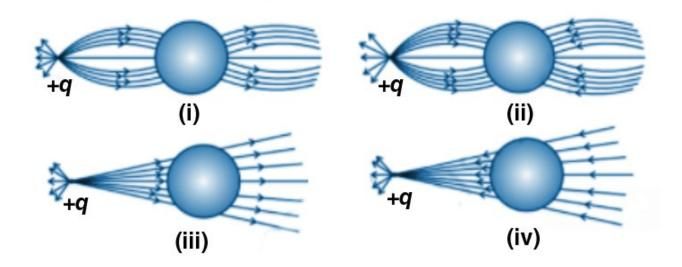
d) shall increase but the direction changes because of the intersection of Q with  $q_2$  and  $q_3$ 

Answer:

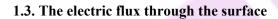
The correct answer is a) shall increase along the positive x-axis.

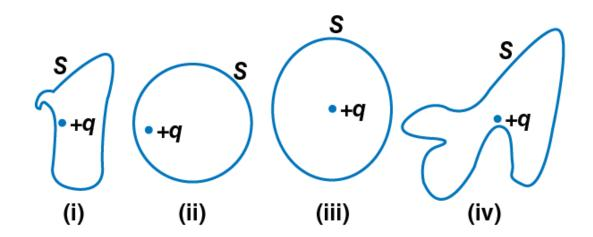
1.2. A point positive charge is brought near an isolated conducting sphere. The electric field is best given by





a) fig (i)
b) fig (ii)
c) fig (iii)
d) fig (iv)
Answer:
The correct answer is a) fig (i)





a) fig (iv) is the largest



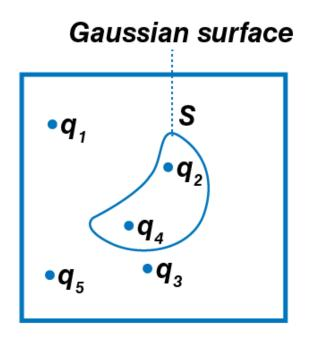
b) fig (iii) is the least
c) fig (ii) is same as fig (iii) but is smaller than fig (iv)
d) is the same for all the figures
Answer:
The correct answer is d) is the same for all the figures

1.4. Five charges q1, q2, q3, q4, and q5 are fixed at their positions as shown in the figure. S is a Gaussian

$$\oint_{s} E.dC = \frac{q}{\varepsilon_0}$$

surface. The Gauss's law is given by

Which of the following statements is correct?



a) E on the LHS of the above equation will have a contribution from q<sub>1</sub>, q<sub>3</sub>, and q<sub>5</sub> while q on the RHS will have a contribution from q<sub>2</sub> and q<sub>4</sub> only

b) E on the LHS of the above equation will have a contribution from all charges while q on the RHS will have a contribution from q<sub>2</sub> and q<sub>4</sub> only

c) E on the LHS of the above equation will have a contribution from all charges while q on the RHS will have a contribution from  $q_1$ ,  $q_3$ , and  $q_5$  only

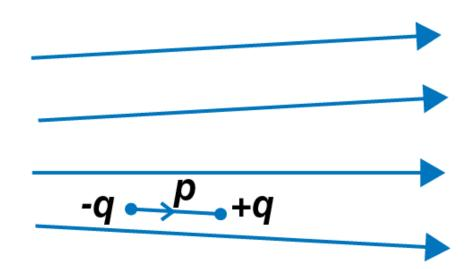
# d) both E on the LHS and q on the RHS will have contributions from $q_2$ and $q_4$ only Answer:

The correct answer is b) E on the LHS of the above equation will have a contribution from all charges while q on the RHS will have a contribution from  $q_2$  and  $q_4$  only

1.5. Figure shows electric field lines in which an electric dipole p is placed as shown. Which of the following



statements is correct?



- a) the dipole will not experience any force
- b) the dipole will experience a force towards right
- c) the dipole will experience a force towards left
- d) the dipole will experience a force upwards

Answer:

The correct answer is c) the dipole will experience a force towards left

1.6. A point charge +q is placed at a distance d from an isolated conducting plane. The field at a point P on the other side of the plane is

- a) directed perpendicular to the plane and away from the plane
- b) directed perpendicularly to the plane towards the plane
- c) directed radially away from the point charge
- d) directed radially towards the point charge

#### Answer:

The correct answer is a) directed perpendicular to the plane and away from the plane

**1.7.** A hemisphere is uniformly charged positively. The electric field at a point on a diameter away from the centre is directed

- a) perpendicular to the diameter
- b) parallel to the diameter
- c) at an angle tilted towards the diameter
- d) at an angle tilted away from the diameter

#### Answer:

The correct answer is a) perpendicular to the diameter



# **Multiple Choice Questions II**

$$\oint E.dS = 0$$

over a surface, then

a) the electric field inside the surface and on it is zero

b) the electric field inside the surface is necessarily uniform

c) the number of flux lines entering the surface must be equal to the number of flux lines leaving it

#### d) all charges must necessarily be outside the surface

#### Answer:

1.8. If

The correct answer is

c) the number of flux lines entering the surface must be equal to the number of flux lines leaving it

d) all charges must necessarily be outside the surface

### 1.9. The electric field at a point is

a) always continuous

b) continuous if there is no charge at that point

- c) discontinuous only of there is a negative charge at that point
- d) discontinuous if there is a charge at that point

#### Answer:

b) continuous if there is no charge at that point

d) discontinuous if there is a charge at that point

### 1.10. If there were only one type of charge in the universe, then

#### a)

 $E.dS \neq 0$ 

on any surface

b)

E.dS = 0

if the charge is outside the surface

c)

$$\oint_{s} E.dS$$

could not be defined

$$\oint_{s} E.dS = \frac{q}{\varepsilon_0}$$

if charges of magnitude q were inside the surface

Answer:



The correct answer is **b**)

$$\oint_s E.dS = 0$$

if the charge is outside the surface

 $\oint_{s} E.dS = \frac{q}{\varepsilon_0}$ 

if charges of magnitude q were inside the surface

1.11. Consider a region inside which there are various types of charges but the total charge is zero. At points outside the region

a) the electric field is necessarily zero

b) the electric field is due to the dipole moment of the charge distribution only

c) the dominant electric field is proportional to  $1/r^3$  for large r, where r is the distance from a origin in this region

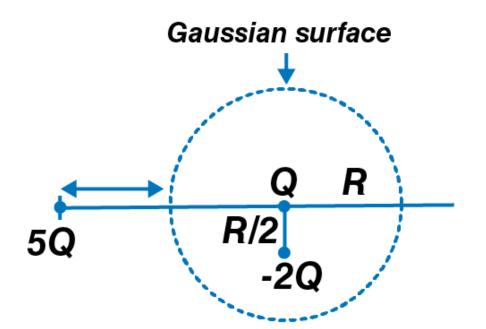
d) the work done to move a charged particle along a closed path, away from the region, will be zero Answer:

The correct answer is

c) the dominant electric field is proportional to  $1/r^3$  for large r, where r is the distance from a origin in this region d) the work done to move a charged particle along a closed path, away from the region, will be zero

# 1.12. Refer to the arrangement of charges in the figure and a Gaussian surface of radius R with Q at the centre. Then





a) total flux through the surface of the sphere is  $-Q/\epsilon_0$ 

b) field on the surface of the sphere is  $-Q/4\pi\epsilon_0 R^2$ 

c) flux through the surface of sphere due to 5Q is zero

d) field on the surface of sphere due to -2Q is same everywhere

Answer:

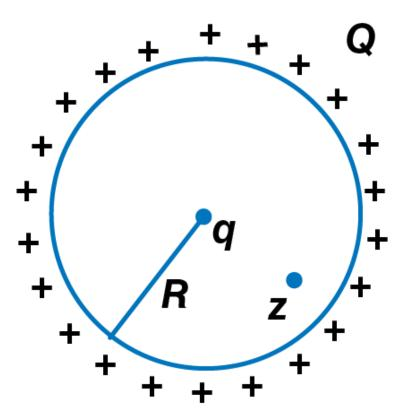
The correct answer is

a) total flux through the surface of the sphere is  $-Q/\epsilon_0$ 

c) flux through the surface of sphere due to 5Q is zero

1.13. A positive charge Q is uniformly distributed along a circular ring of radius R. A small test charge q is placed at the centre of the ring. Then





a) if q > 0 and is displaced away from the centre in the plane of the ring., it will be pushed back towards the centre

b) if q < 0 and is displaced away from the centre in the plane of the ring, it will never return to the centre and will continue moving till it hits the ring

c) if q < 0, it will perform SHM for small displacement along the axis

d) q at the centre of the ring is in an unstable equilibrium within the plane of the ring for q > 0Answer:

The correct answer is

a) if q > 0 and is displaced away from the centre in the plane of the ring., it will be pushed back towards the centre b) if q < 0 and is displaced away from the centre in the plane of the ring, it will never return to the centre and will continue moving till it hits the ring

d) q at the centre of the ring is in an unstable equilibrium within the plane of the ring for q > 0

# **Very Short Answers**

# 1.14. An arbitrary surface encloses a dipole. What is the electric flux through this surface? Answer:

According to Gauss law, for an enclosed surface, the electric flux is given as:



 $\xrightarrow{E} .d \xrightarrow{S} = \frac{q_{enclosed}}{\epsilon_0}$ ø

The net charge on the dipole is given as -q and +q whose sum is equal to zero.

1.15. A metallic spherical shell has an inner radius  $R_1$  and outer radius  $R_2$ . A charge Q is placed at the centre of the spherical cavity. What will be surface charge density on

a) the inner surfaceb) the outer surfaceAnswer:

+ +  $R_2^+$  +  $Q_2^+$  +  $Q_2^-$  +  $Q_2^+$  +  $Q_2^-$  +

Q is the charge which is kept at the centre of the spherical cavity. -Q is the charge that is induced in the inner



surface and -Q on the outer syrface.  $\sigma$  is the surface charge density

 $\frac{-Q}{4\pi R_1^2}$ 

a)  $\sigma$ 1 is the surface charge density on the inner surface = Charge/Area =

$$\frac{+Q}{4\pi R_{2}^{2}}$$

b)  $\sigma^2$  is the surface charge density on the outer surface =

# 1.16. The dimensions of an atom are of the order of an Angstrom. Thus there must be large electric fields between the protons and electrons. Why, then is the electrostatic field inside a conductor zero? Answer:

The electrostatic field inside a conductor is zero as the dimensions of the atom are in the order of an Angstrom and the electrostatic field inside the conductor is caused by the presence of the excess charges.

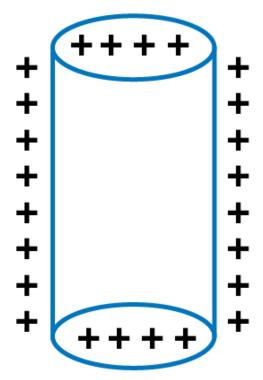
# 1.17. If the total charge enclosed by a surface is zero, does it imply that the electric field everywhere on the surface is zero? Conversely, if the electric field everywhere on a surface is zero, does it imply that net charge inside is zero.

#### Answer:

The total charge enclosed by a surface is zero, it doesn't imply that the electric field everywhere on the surface is zero and the field may be normal to the surface. Also, the conversely it does imply that the electric field everywhere on the surface is zero.

#### 1.18. Sketch the electric field lines for a uniformly charged hollow cylinder shown in the figure.



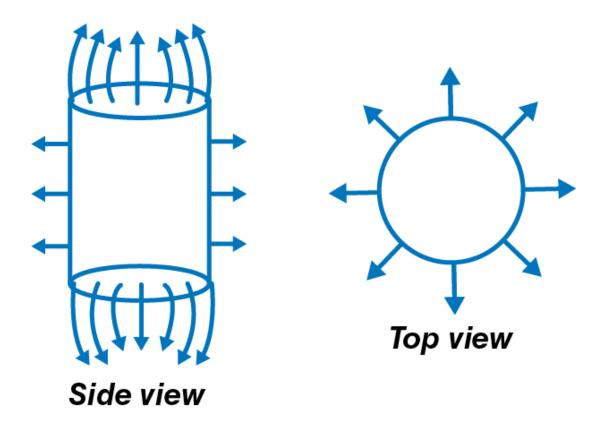


#### Answer:

Following are the side view and tip view of the electric field lines for a uniformly charged hollow cylinder.



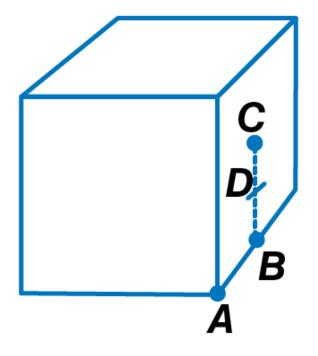




1.19. What will be the total flux through the faces of the cube with side of length a if a charge q is placed at





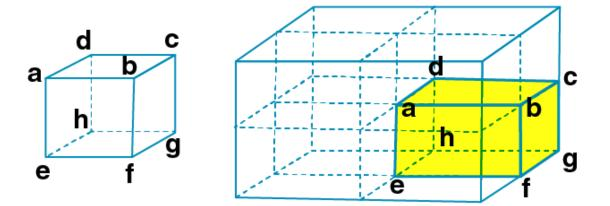


- a) A: a corner of the cube
- b) B: mid-point of an edge of the cube
- c) C: centre of a face of the cube
- d) D: mid-point of B and C

#### Answer:

a) When we consider the charged particle to be placed at the centre of the cube whose side is 2a, then the charge is equally distributed among 8 cubes. Therefore, the total flux through the faces of the cube =  $q/8\epsilon0$ 

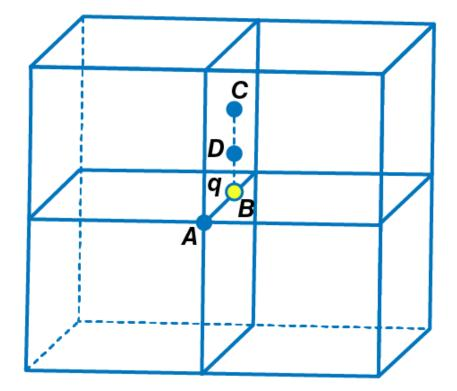




b) When the charge is placed at B, the charge is equally distributed among the 4 cubes. Therefore, the total flux through the four faces is given as =  $q/4\epsilon 0$ 

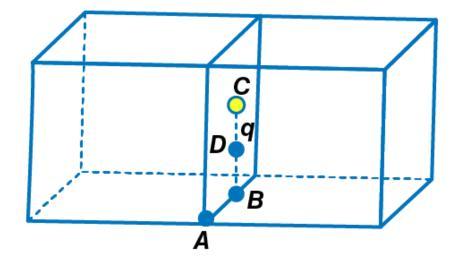




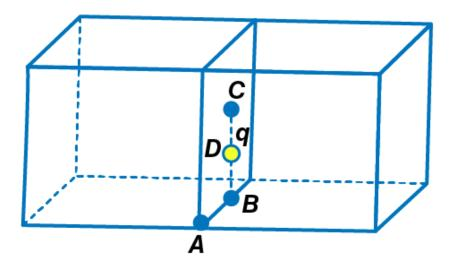


c) When the charge is placed at C, the charge is shared among 2 cubes equally. Therefore, the total flux through these faces is given as =  $q/2\epsilon 0$ 





d) When the charge is place at D, the charge is distributed among two cubes and therefore, the total flux is given as =  $q/2\epsilon 0$ 



# **Short Answers**

1.20. A paisa coin is made up of Al-Mg alloy and weighs 0.75 g. It has a square shape and its diagonal



measures 17 mm. It is electrically neutral and contains equal amounts of positive and negative charges. Treating the paisa coins made up of only Al, find the magnitude of equal number of positive and negative charges. What conclusion do you draw from this magnitude? Answer:

1 molar mass M of A1 =  $6.023 \times 10^{23}$  atoms

No.of aluminium atoms in one paise coin = N =  $6.023 \times 10^{23}/26.9815 \times 0.75 = 1.76 \times 10^{22}$ There are 13 protons and 13 electrons on the Al as the charge number is 13 Magnitude of positive and negative charges =  $3.48 \times 10^4$  C = 34.8 kC

1.21. Consider a coin of example 1.20. It is electrically neutral and contains equal amounts of positive and negative charge of magnitude 34.8 kC. Suppose that these equal charges were concentrated in two point charges separated by

a) 1 cm

b) 100 m

Find the force on each such point charge in each of the three cases. What do you conclude from these results?

Answer:

a) F1 =  $|q|^2/4\pi\epsilon_0 r_1^2 = 1.09 \times 10^{23} \text{ N}$ b) F2 =  $|q|^2/4\pi\epsilon_0 r_2^2 = 1.09 \times 10^{15} \text{ N}$ c) F3 =  $|q|^2/4\pi\epsilon_0 r_3^2 = 1/09 \times 10^7 \text{ N}$ 

1.22. Figure represents a crystal unit of cesium chloride, CsCl. The cesium atoms, represented by open circles are situated at the corners of a cube of side 0.40 nm, whereas a Cl atom is situated at the centre of the cube. The Cs atoms are deficient in one electron while the Cl atom carries an excess electron a) what is the net electric filed on the Cl atom due to eight Cs atoms?

b) suppose that the Cs atom at the corner A is missing. What is the net force now on the Cl atom due to seven remaining Cs atoms?

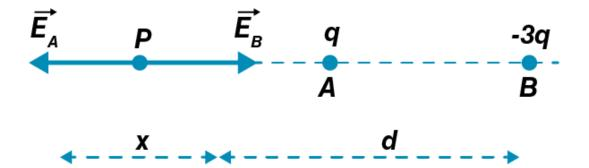
Answer:

a) The net electric field at the centre of the cube is zero as the chlorine atom is distributed equally from all the eight corners of the cube from the centre.

b) The vector sum of the electric field due to charge A is  $E_A + E_{seven changes} = 0$ 

1.23. Two charges q and -3q are placed fixed on x-axis separated by distance 'd'. Where should a third charge 2q be placed such that it will not experience any force? Answer:





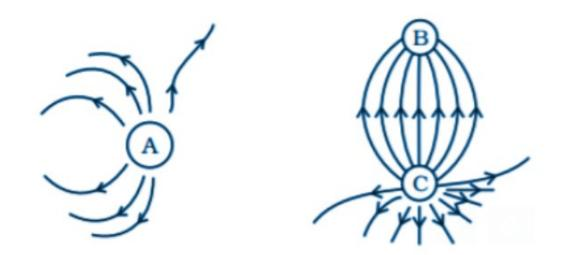
At point P,  $q/4\pi\epsilon_0 x^2 = 3q/4\pi\epsilon_0 (x+d)^2$   $(x+d)^2 = 3x^2$ Solving the above equation, we get

$$x = \frac{d}{2} \pm \frac{\sqrt{3}d}{2}$$

Therefore, the distance between the 2q and q charges is  $d/2(1+\sqrt{3})$ 

## 1.24. Figure shows the electric field lines around three point charges A, B, and C





- a) which charges are positive?
  b) which charge has the largest magnitude? Why?
  c) in which region or regions of the picture could the electric field be zero?
  i) near A
  ii) near B
- iii) near C
- iv) nowhere
- Answer:

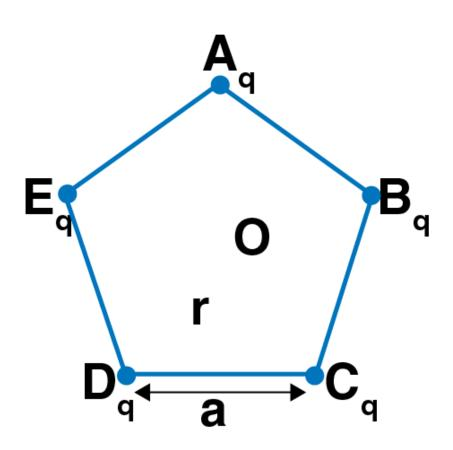
a) A and C are positive as electric lines come out from the positive charge.

b) The magnitude of C is maximum than A and B because as the electric lines of forces from charge increases, the intensity of the electric field increases.

c) The electric field will be zero between A and C as that is the neutral point.

#### 1.25. Five charges, q each are placed at the corners of a regular pentagon of side 'a'





a) i) what will be the electric field at O, the centre of the pentagon?

ii) what will be the electric field at O if the charge from one of the corners is removed?

iii) what will be the electric field at O if the charge q at A is replaced by -q?

b) how would you answer to a) be affected if pentagon is replaced by n-sided regular polygon with charge q at each of its corners?

#### Answer:

a) i) The net electric field at O will be zero as it is symmetric to all the five charges.

ii) Following is the electric field at O if the charge from one of the corners is removed:  $E1 = -1q/4\pi\epsilon_0 r^2$ 

Also, the direction of the electric field will be from O to A.

iii) Following is the electric field at O if the charge q at A is replaced by –q:  $E = -2q/4\pi\epsilon_0 r^2$ 

b) When a n-sided regular polygon with charge q is replaced at each of the corner, then i) Again at centre O, the net electric field will be zero.

ii) The direction of electric field will be from O to opposite of OA and the electric field is given as:  $E2 = -q/4\pi\epsilon_0 r^2$ 

iii) The electric field will be from O to A and is given as:



 $E = -2q/4\pi\epsilon_0 r^2$ 

## Long Answer

1.26. In 1959 Lyttleton and Bondi suggested that the expansion of the universe could be explained if matter carried a net charge. Suppose that the universe is made up of hydrogen atoms with a number density N, which is maintained a constant. Let the charge on the proton be: ep = -(1 + y) e where e is the electronic charge.

a) find the critical value of y such that expansion may start

b) show that the velocity of expansion is proportional to the distance from the centre Answer:

a) There is one proton and one electron charge on each hydrogen atom.

 $e_{\rm H} = e_{\rm P} + e = -(1+y)e + e = -ye = |ye|$ 

E is the electric field intensity at a distance R on the surface and according to Gauss theorem,

 $E = 1/3 N |ye| R/\epsilon_0$ 

Solving for y we get,  $y = 10^{-18}$ 

b) Ne force experienced by the hydrogen atom is F = Fc - FG

The acceleration experienced by the hydrogen atom is given as  $d2R/dt2 = \alpha 2R$  $v = dR/dt = \alpha R$ 

Therefore, v is proportional to R that velocity is proportional to the distance from the centre.

#### 1.27. Consider a sphere of radius R with charge density distributed as

 $\rho(\mathbf{r}) = \mathbf{kr} \text{ for } \mathbf{r} \le \mathbf{R}$  $\rho(\mathbf{r}) = 0 \text{ for } \mathbf{r} > \mathbf{R}$ 

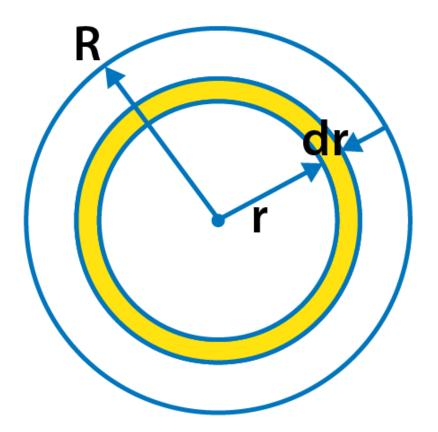
a) find the electric field at all points r

b) suppose the total charge on the sphere is 2e where e is the electron charge. Where can two protons be embedded such that the force on each of them is zero. Assume that the introduction of the proton does not alter the negative charge distribution

Answer:

a)





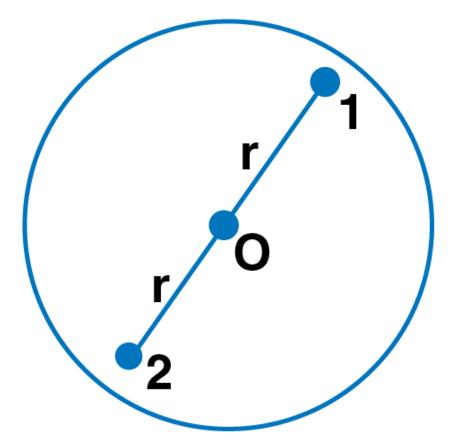
S is the sphere with R as the radius. In the above figure, there are two hypothetic spheres of radius r < R and r > R.

When the r < R, the electric field intensity is given as:  $E = 1/4\epsilon_0 \ Kr^2$ 

When the r>R, the electric field intensity is given as:  $E=K/4\epsilon_0\;R^4/r^2$ 

b)





The two protons are kept symmetrically opposite to each other along the diameter. The charge on the sphere is given as:

 $\ddot{K} = 2e/\pi R^4$ 


The attractive forces between the proton 1 and proton 2 are given as:  $F1 = eE = -eKr^2/4\epsilon_0$   $F2 = e^2/4\pi\epsilon_0 (2r)^2$ Using the net force on the proton, we can calculate the distance between the protons, r as  $r = R/(8)^{1/4}$ 

1.28. Two fixed, identical conducting plates ( $\alpha$  and  $\beta$ ), each of surface area S are charged to -Q and q respectively, where Q > q > 0. A third identical plate ( $\gamma$ ), free to move is located on the other side of the plate with charge q at a distance d. The third plate is released and collides with the plate  $\beta$ . Assume the collision is elastic and the time of collision is sufficient to redistributed charge among  $\beta$  and  $\gamma$ . a) find the electric field acting on the plate  $\gamma$  before collision

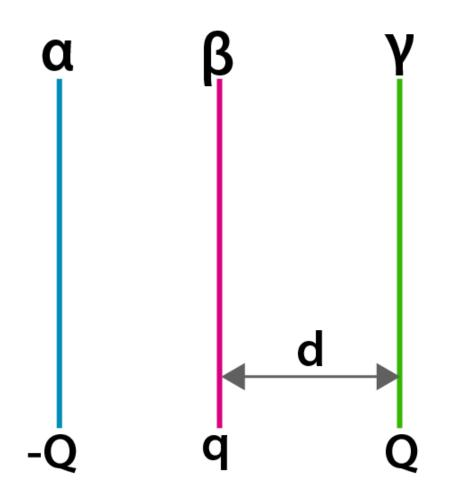
b) find the charges on  $\beta$  and  $\gamma$  after the collision

c) find the velocity of the plate  $\gamma$  after the collision and at a distance d from the plate  $\beta$ 









#### Answer:

a) The electric field at plate  $\gamma$  due to plate  $\alpha$  is

$$\underset{E_1}{\longrightarrow} = \frac{Q}{S(2\epsilon_0)}(-\hat{i})$$

The electric field at plate  $\gamma$  due to plate  $\beta$  is

$$\overrightarrow{E_2} = \frac{Q}{S(2\epsilon_0)}(\hat{i})$$

Adding both the equations, we het



$$\frac{Q-q}{S(2\epsilon_0)}$$
if  $Q > q$ 

b) Electric field at O due to plate  $\alpha$ ,

$$\underset{E_{\alpha}}{\longrightarrow} = \frac{Q}{S(2\epsilon_0)}(-\hat{i})$$

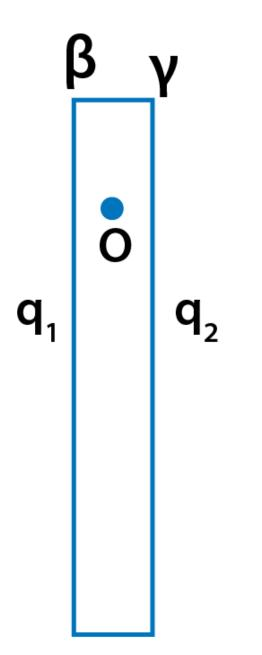
Electric field at O due to plate  $\beta$ ,

$$\underset{E_{\beta}}{\longrightarrow} = \frac{q_1}{S(2\epsilon_0)}(\hat{i})$$

Electric field at O due to plate  $\gamma$ ,

$$\overrightarrow{E_{\gamma}} = \frac{q_2}{S(2\epsilon_0)} (-\hat{i})$$





Solving the equations, we get q1 = (Q + q/2) = charge on plate  $\beta$ q1 = (q/2) = charge on plate  $\gamma$ 

c) Let v be the velocity and d be the distance from plate  $\beta$  after collision. The mass on the plate  $\gamma$  is m and the KE is equal to the work done by the electric field. Following is the equation after collision



$$\underset{E_2}{\longrightarrow} = \frac{q/2}{2\epsilon_0 S}\hat{i}$$

After collision, the electric field at  $\gamma$  is

$$\overrightarrow{E_1} = \frac{Q - q}{2\epsilon_0 S}\hat{i}$$

Forces on the plate are given as

$$\underset{F_1}{\longrightarrow} = \underset{E_1}{\longrightarrow} Q = \frac{(Q-q)Q}{2\epsilon_0 S}\hat{i}$$

$$\xrightarrow{F_2} = \xrightarrow{F_2} \frac{q}{2} = \frac{(q/2)^2}{2\epsilon_0 S} i$$

Therefore, the work done is given as

$$W = \frac{(Q - q/2)^2 d}{2\epsilon_0 S}$$

Therefore, velocity is given as

$$v = (Q - q/2)(\frac{d}{m\epsilon_0 S})^{1/2}$$

1.29. There is another useful system of units, beside the SI/mks A system called the cgs system. In this system Coloumb's law is given by

$$F = \frac{Qq}{r^2}\hat{r}$$

Where the distance r is measured in cm, F in dynes and the charges in electrostatic units where 1 es unit of charge =  $1/[3] \times 10^{-9}$  C. The number [3] actually arise from the speed of light in vacuum which is now taken to be exactly given by c =  $2.99792458 \times 10^8$  m/s. An approximate value of c then is c =  $[3] \times 10^8$  m/s. a) show that the Coloumb's law is cgs units yields 1 esu of charge = 1 (dyne)1/2 cm. Obtain the dimensions of units of charge in terms of mass M, length L and time T. Show that it is given in terms of fractional powers of M and L

b) Write 1 csu of charge = xC where x is a dimensionless number. Show that this gives  $1/4\pi\epsilon_0 = 10^{-9}/x^2 \text{ N.m}^2/\text{C}^2$ With x = 1/[3] × 10<sup>9</sup> Nm<sup>2</sup>/C<sup>2</sup>



#### Answer:

a) According to the given relation,

$$F = \frac{Qq}{r^2} = 1 \ dyne = \frac{[1 \ esu \ of \ charge]^2}{[1 \ cm]^2}$$

$$\label{eq:matrix} \begin{split} 1 \mbox{ esu of charge} &= F^{1/2} \ . \ L \\ &= [MLT^2]^{1/2} \ [L] \\ &= [M^{1/2}L^{3/2}T^{-1}] \end{split}$$

Therefore, the charge in CGS unit can be represented in terms of fractional powers that is 1/2 for M and 3/2 for L.

b) The force between charges is given as

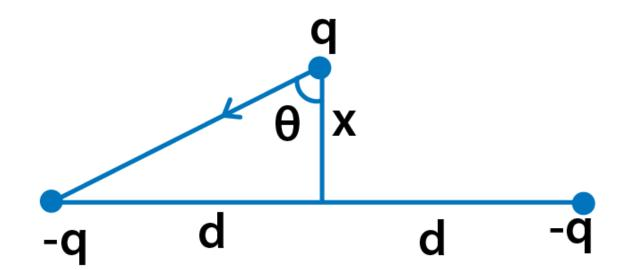
$$F = \frac{1}{4\pi\epsilon_0} \frac{x^2}{(10^{-2})^2} = 1 \ dyne = 10^{-5}N$$

Therefore,  $1/4\pi\epsilon_0 = 10^{-9}/x^2 \text{ Nm}^2/\text{C}^2$   $x = 1/|3|.10^9$ Substituting the values we get, the force between the charges as  $8.987.... \times 10^9 \text{ Nm}^2/\text{C}^2$ 

1.30. Two charges –q each are fixed separated by distance 2d. A third charge q of mass m placed at the mid-point is displaced slightly by x perpendicular to the line joining the two fixed charged as shown in the figure. Show that q will perform simple harmonic oscillation of time period.

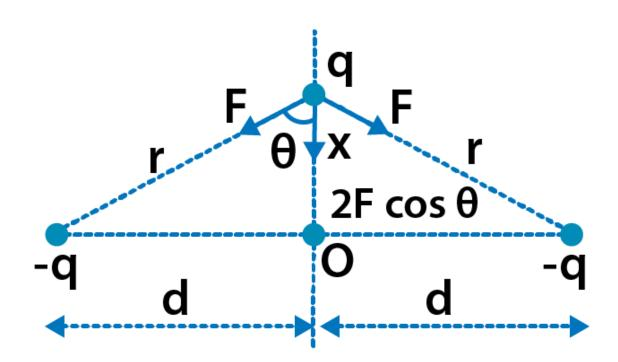
 $T=[\frac{8\pi^3\varepsilon_0md^3}{q^2}]^{1/2}$ 





Answer:





The charge q is displaced by x perpendicular to the line which joins the two fixed charges. The net force on the charge q is towards O. The charge has simple harmonic motion and charge q is proportional to the distance from the centre O.

Net force on the charge is Fnet = 2 F  $\cos \theta$ Where  $\cos \theta$  is given as

$$\cos\theta = \frac{x}{\sqrt{x^2 + d^2}}$$

Substituting the values, we get Fnet as

$$F_{net} = \frac{1}{2\pi\epsilon_0} \frac{q^2 x}{d^3 (1 + \frac{x^2}{d^2})^{3/2}}$$

Since x < < d, Fnet = Kx Time period is given as:



$$\omega = \sqrt{\frac{K}{m}}$$

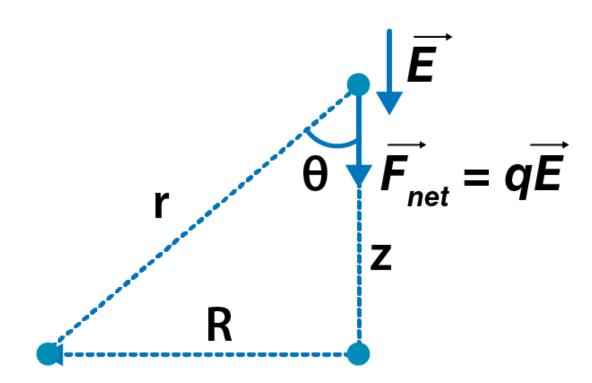
$$T = \left[\frac{8\pi^3 \epsilon_0 m d^3}{q^2}\right]^{1/2}$$

**1.31.** Total charge –Q is uniformly spread along the length of a ring of radius R. A small test charge +q of mass m is kept at the centre of the ring and is given a gentle push along the axis of the ring. a) show that the particle executes a simple harmonic oscillation

#### b) obtain its time period

#### Answer:

a) The charge q is displaced by z along the axis of the ring. The force acting on the charge q will be at the centre O. simple harmonic is the motion undertaken by the charge q. Also, charge q is proportional to the z and is directed towards the centre O.



Electric field at axis of the ring is given as:



$$E = \frac{1}{4\pi\epsilon_0} \frac{Q_z}{(R^2 + z^2)^{3/2}}$$

Net force on the charge Fnet = qE

$$F_{net} = \frac{1}{4\pi\epsilon_0} \frac{qQ_z}{R^3 (\frac{1+z^2}{R^2})^{3/2}}$$

Since z << R, we get

$$\rightarrow_{F net} = -K \rightarrow_{z}$$

b) Time period is given as

$$\omega = \sqrt{\frac{K}{m}}$$
$$T = 2\pi \sqrt{\frac{4\pi\epsilon_0 R^3}{Qq}}$$