

#### Q.1: Answer the following:

(a) You can shield a charge from electrical forces by putting it inside a hollow conductor. Can you shield a body from the gravitational influence of nearby matter by putting it inside a hollow sphere or by some other means?

(b) An astronaut inside a small space ship orbiting around the earth cannot detect gravity. If the space station orbiting around the earth has a large size, can he hope to detect gravity?(c) If you compare the gravitational force on the earth due to the sun to that due to the moon, you would find that the Sun's pull is greater than the moon's pull. (you can check this yourself using the data available in the succeeding exercises). However, the tidal effect of the moon's pull is greater than the tidal effect of the sun. Why?

#### Solution:

(a). No, as of now, no method has been devised to shield a body from gravity because gravity is independent of medium and it is the virtue of each and every matter. So the shield would exert the gravitational forces.

(b). Yes, if the spaceship is large enough then the astronaut will definitely detect the Mars gravity.

(c). Gravitational force is inversely proportional to the square of the distance whereas, Tidal effects are inversely proportional to the cube of the distance. So as the distance between the earth and the moon is smaller than the distance between earth and the sun, the moon will have a greater influence on the earth's tidal waves.

Q.2. Choose the correct alternative :

(a) Acceleration due to gravity increases/decreases with increasing altitude.

(b) Acceleration due to gravity increases/decreases with increasing depth (assume the earth to be a sphere of uniform density).

(c) Acceleration due to gravity is independent of the mass of the earth/mass of the body. (d) The formula  $-G M m(1/r_2 - 1/r_1)$  is more/less accurate than the formula  $mg(r_2 - r_1)$  for the difference of potential energy between two points  $r_2$  and  $r_1$  distance away from the centre of the earth.

#### Solution:

- (a) decreases
- (b) decreases
- (c) mass of the body
- (d) more

### Q.3: Suppose there existed a planet that went around the Sun twice as fast as the earth. What would be its orbital size as compared to that of the earth?

#### Solution:

Time taken by the earth for one complete revolution,  $T_E = 1$  Year

Radius of Earth's orbit,  $R_E = 1 AU$ 

Thus, the time taken by the planet to complete one complete revolution:



$$T_{\mathsf{P}} = \frac{1}{2} T_{\mathsf{E}} = \frac{1}{2}$$
 year

Let, the orbital radius of this planet =  $R_P$ 

Now, according to the Kepler's third law of planetary motion:

 $\left(\frac{R_P}{R_E}\right)^3 = \left(\frac{T_P}{T_E}\right)^2$   $\frac{R_P}{R_E} = \left(\frac{T_P}{T_E}\right)^{\frac{2}{3}}$   $\frac{R_P}{R_E} = \left(\frac{T_P}{T_E}\right)^{\frac{2}{3}} = \left(\frac{\frac{1}{2}T_E}{T_E}\right)^{\frac{2}{3}} = \left(\frac{1}{2}\right)^{\frac{2}{3}} = 0.63$ 

Therefore, radius of orbit of this planet is 0.63 times smaller than the radius of orbit of the Earth.

## Q.4: Io, one of the satellites of Jupiter, has an orbital period of 1.769 days and the radius of the orbit is $4.22 \times 10^8$ m. Show that the mass of Jupiter is about one-thousandth that of the sun.

#### Solution:

Given,

Orbital period of Io,  $T_{10} = 1.769$  days =  $1.769 \times 24 \times 60 \times 60$  s

Orbital radius of Io,  $R_{10} = 4.22 \times 10^8 \text{ m}$ 

We know the mass of Jupiter:

 $M_{J} = 4\pi^{2}R_{10}^{3} / GT_{10}^{2} \qquad (1)$ 

Where;

M<sub>J</sub> = Mass of Jupiter

G = Universal gravitational constant

Also,

The orbital period of the earth,

 $T_E = 365.25 \text{ days} = 365.25 \times 24 \times 60 \times 60 \text{ s}$ 

Orbital radius of the Earth,  $R_E = 1 \text{ AU} = 1.496 \times 10^{11} \text{ m}$ 

We know that the mass of sun is:

$$M_{\rm S} = \frac{4 \pi^2 R_E^3}{G T_E^2} \dots \dots \dots \dots \dots (2)$$

Therefore,



$$\frac{M_S}{M_J} = \frac{4 \pi^2 R_E^3}{G T_E^2} \times \frac{G T_{10}^2}{4 \pi^2 R_{10}^3}$$

$$= \frac{R_E^3}{T_E^2} \times \frac{T_{10}^2}{R_{10}^3}$$

Now, on substituting the values, we will get:

 $= \left[\frac{1.769 \times 24 \times 60 \times 60}{365.25 \times 24 \times 60 \times 60}\right]^2 \times \left[\frac{1.496 \times 10^{11}}{4.22 \times 10^8}\right]^3 = 1045.04$ 

Therefore,  $\frac{M_S}{M_J}$  ~ 1000

$$M_S \sim 1000 \times M_J$$

[Which proves that, the Sun's mass is 1000 times that of Jupiter's]

Q.5. Let us assume that our galaxy consists of  $2.5 \times 10^{11}$  stars each of one solar mass. How long will a star at a distance of 50,000 ly from the galactic centre take to complete one revolution? Take the diameter of the Milky Way to be  $10^5$  ly.

#### Solution:

Mass of our galaxy, M= $2.5 \times 10^{11}$  solar mass 1 Solar mass = Mass of Sun = $2 \times 10^{30}$  kg Mass of our galaxy, M= $2.5 \times 10^{11} \times 2 \times 10^{30}$ = $5 \times 10^{41}$ kg

Diameter of Milky Way,d=10<sup>5</sup> ly Radius of Milky Way,r=5×10<sup>4</sup> ly 1 ly=9.46×10<sup>15</sup>m

Therefore, r=5×104×9.46×10<sup>15</sup>=4.73×10<sup>20</sup>m

The time taken by the star to revolve around the galactic centre is given by the relation: T=( $4\pi^2 r^3/GM$ )<sup>1/2</sup>

$$= \sqrt{\frac{4 \times (3.14)^2 \times (4.73)^3 \times 10^{60}}{6.67 \times 10^{-11} \times 5 \times 10^{41}}}$$

= 1.12 x 10<sup>16</sup> s

=  $\frac{1.12 \times 10^{16}}{365 \times 24 \times 60 \times 60}$  years

= 3.55 x 10<sup>8</sup> years



Q.6. Choose the correct alternative:

(a) If the zero of potential energy is at infinity, the total energy of an orbiting satellite is negative of its kinetic/potential energy.

(b) The energy required to launch an orbiting satellite out of earth's gravitational influence is more/less than the energy required to project a stationary object at the same height (as the satellite) out of earth's influence.

#### Solution:

(a) If the zero potential energy is at infinity, the total energy of an orbiting satellite is negative of its kinetic energy.

(b) The energy required to launch an orbiting satellite out of Earth's gravitational influence is less than the energy required to project a stationary object at the same height (as the satellite) out of Earth's influence.

# Q. 7. Does the escape speed of a body from the earth depend on (a) the mass of the body, (b) the location from where it is projected, (c) the direction of projection, (d) the height of the location from where the body is launched?

#### Solution:

The escape speed is given by the expression

$$v = \sqrt{\frac{2GM}{R}} = \sqrt{2gR}$$

(a) The escape speed of a body from the Earth does not depend on the mass of the body.

(b) The escape speed of a body from the Earth does not depend on the location from where a body is projected.

(c) The escape speed does not depend on the direction of projection of a body.

(d) The escape speed of a body depends upon the height of the location from where the body is launched since the escape velocity depends on the gravitational potential at the point from which it is launched. This potential in turn depends on the height.

# Q.8. A comet orbits the Sun in a highly elliptical orbit. Does the comet have a constant (a) linear speed (b) angular speed (c) angular momentum (d) kinetic energy (e) potential energy (f) total energy throughout its orbit? Neglect any mass loss of the comet when it comes very close to the Sun.

#### Solution:

(a) According to Kepler's second law the linear speed of the comet keeps changing. When the comet is near the sun, its speed will be the fastest and when it is far away from the sun, its speed will be the least.

- (b) Angular speed also varies slightly.
- (c) Comet has constant angular momentum.
- (d) Kinetic energy changes
- (e) Potential energy changes along the path.
- (f) Total energy will remain constant throughout the orbit



Q9. Which of the following symptoms is likely to afflict an astronaut in space (a) swollen feet, (b) swollen face, (c) headache, (d) orientational problem.

#### Solution:

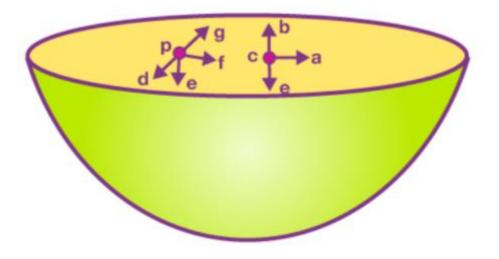
(a). In zero gravity the blood flow to the feet isn't increased so the astronaut does not get swollen feet.

(b). There is more supply of blood to the face of the astronaut. Therefore, the astronaut will have a **swollen face** 

- (c). Due to increased blood supply to their faces, astronauts can be affected by headaches.
- (d). Space has different orientations, so orientational problems can affect an astronaut.

Q.10: In the following two exercises, choose the correct answer from among the given ones: The gravitational intensity at the centre of a hemispherical shell of uniform mass density has the direction indicated by the arrow (see Fig ) (i) a, (ii) b, (iii) c, (iv) 0





Solution: (iii) c

#### Reason:

Inside a hollow sphere, gravitational forces on any particle at any point is symmetrically placed. However, in this case, the upper half of the sphere is removed. Since gravitational intensity is gravitational force per unit mass it will act in a direction point downwards along 'c'.

Q.11: For the above problem, the direction of the gravitational intensity at an arbitrary point P is indicated by the arrow (i) d, (ii) e, (iii) f, (iv) g.



#### Solution: (ii) e

#### Reason:

Making use of the logic/explanation from the above answer we can conclude that the gravitational intensity at P is directed downwards along e

Q.12. A rocket is fired from the earth towards the sun. At what distance from the earth's centre is the gravitational force on the rocket zero? Mass of the sun =  $2 \times 10^{30}$  kg, mass of the earth =  $6 \times 10^{24}$  kg. Neglect the effect of other planets etc. (orbital radius =  $1.5 \times 10^{11}$  m).

#### Solution:

Mass of Sun,  $M_{sun}$ = 2 x 10<sup>30</sup> kg

Mass of Earth,  $M_{earth} = 6 \times 10^{24} \text{ kg}$ 

Orbital radius,  $r = 1.5 \times 10^{11} \text{ m}$ 

Mass of the rocket = m

Let P be the point at a distance x at which the gravitational force on the rocket due to Earth

Applying Newton's law of gravitation, the gravitational force acting on the rocket at point P is equated.

$$\frac{GmM_{sun}}{(r-x)^2} = \frac{GmM_{earth}}{x^2}$$
$$\frac{(r-x)^2}{x^2} = \frac{M_{sun}}{M_{earth}} = \left(\frac{2 \times 10^{30}}{60 \times 10^{24}}\right)^{1/2} = 577.35$$

1.5 x 10<sup>11</sup> - x = 577.35x x = 1.5 x 10<sup>11</sup>/578.35 = 2.59 x 10<sup>8</sup> m

Q.13: How will you 'weigh the sun', that is estimate its mass? The mean orbital radius of the earth around the sun is  $1.5 \times 10^8$  km.

#### Solution:

Given: Earth's orbit,  $r = 1.5 \times 10^{11}$  m Time taken by the Earth for one complete revolution, T = 1 year = 365.25 days i.e.  $T = (365.25 \times 24 \times 60 \times 60)$  seconds

Since, Universal gravitational constant, G =  $6.67 \times 10^{-11} \text{ Nm}^2 \text{ kg}^{-2}$ 

Therefore, mass of the Sun, M =  $\frac{4 \pi^2 r^3}{G T^2}$ 



$$\Rightarrow M = \frac{4 \times (3.14)^2 \times (1.5 \times 10^{11})^3}{(6.67 \times 10^{-11}) \times (365.25 \times 24 \times 60 \times 60)^2}$$

$$\Rightarrow M = \frac{4 \times (3.14)^2 \times (1.5 \times 10^{11})^3}{(6.67 \times 10^{-11}) \times (365.25 \times 24 \times 60 \times 60)^2}$$

$$\Rightarrow \ M = \ rac{1.331 imes 10^{35}}{66.425 imes 10^3} = \ 2.004 imes \ 10^{30} \ kg$$

Therefore, the estimated mass of the Sun is  $2.004 \times 10^{30}$  Kg

## Q. 14. A Saturn year is 29.5 times the Earth year. How far is the Saturn from the Sun if the Earth is 1.50 x 10<sup>8</sup> km away from the Sun?

#### Solution:

According to Kepler's third law of planetary motion

$$T = \sqrt{\frac{4\pi^2 r^3}{GM}}$$

From the above equation, we get  $T^2 \propto r^3$ 

T<sub>s</sub> and r<sub>s</sub> is the orbital period and the mean distance of Saturn from the Sun respectively.

Te and re is the orbital period and the mean distance of Earth from the Sun respectively.

Time period of Saturn,  $T_s = 29.5 T_e$ 

$$\Rightarrow r_s^3/r_e^3 = T_s^2/T_e^2$$

 $r_s = r_e (T_s / T_e)^{2/3}$ 

 $= 1.5 \times 10^8 \times 29.5^{2/3}$ 

= 14.3 x 10<sup>8</sup> km

Q.15: A body weighs 63 N on the surface of the earth. What is the gravitational force on it due to the earth at a height equal to half the radius of the earth?

#### Solution:

Given:

Weight of the man, W = 63 N

We know that acceleration due to gravity at height 'h' from the Earth's surface is:

$$g' = \frac{g}{\left[1 + \left(\frac{h}{R_e}\right)\right]^2}$$



Where, g = Acceleration due to gravity on the Earth's surface And,  $R_e$  = Radius of the Earth

For h = 
$$\frac{R_e}{2}$$

$$g' = \frac{g}{\left[1 + \left(\frac{R_e}{2R_e}\right)\right]^2}$$

 $\Rightarrow$  g' =  $rac{g}{\left[1+\left(rac{1}{2}
ight)
ight]^2}=~rac{4}{9}~g$ 

Also, the weight of a body of mass 'm' kg at a height of 'h' meters can be represented as : W' = mg

$$= m \times \frac{4}{9} g = \frac{4}{9} mg$$
  
 $= \frac{4}{9} W$   
 $= \frac{4}{9} \times 63 = 28 N.$ 

Q. 16. Assuming the earth to be a sphere of uniform mass density, how much would a body weigh halfway down to the centre of the earth if it weighed 250 N on the surface?

#### Solution:

Weight of a body on the Earth's surface, W=mg=250 N

Radius of the Earth =  $R_e$ Let d be at a distance halfway to the centre of the earth, d= $R_e/2$ 

Acceleration due to gravity at d is given by the relation  $g_d=(1-d/R_e)g$   $g_d=(1-R_e/2R_e)g$  =g/2Weight of the body at depth d, W'=mg\_d =mg/2 = W/2 = 250/2=125 N

Q.17: A rocket is fired vertically with a speed of 5 km s<sup>-1</sup> from the earth's surface. How far from the earth does the rocket go before returning to the earth? Mass of the earth =  $6.0 \times 10^{24}$  kg; mean radius of the earth =  $6.4 \times 10^6$  m; G =  $6.67 \times 10^{-11}$  N m<sup>2</sup> kg<sup>-2</sup>.



#### Solution:

Given: Velocity of the missile, v = 5 km/s = 5 x  $10^3$  m/s Mass of the Earth, M<sub>E</sub> = 6 x  $10^{24}$  kg Radius of the Earth, R<sub>E</sub> = 6.4 x  $10^6$  m

Let, the height reached by the missile be 'h' and the mass of the missile be 'm'. Now, at the surface of the Earth: The total energy of the rocket at the surface of the Earth = Kinetic energy + Potential energy

$$T_{E1} = \frac{1}{2}mv^2 + \frac{-GM_E m}{R_E}$$

Now, at highest point 'h':

Kinetic Energy = 0 [Since, v = 0]

And, Potential energy =  $\frac{-GM_E m}{R_E + h}$ 

Therefore, total energy of the missile at highest point 'h':

$$T_{E2} = 0 + \frac{-GM_E m}{R_E + h} \implies T_{E2} = \frac{-GM_E m}{R_E + h}$$

According to the law of conservation of energy, we have : Total energy of the rocket at the Earth's surface  $T_{E1}$  = Total energy at height 'h'  $T_{E2}$ :

 $v^2 = GM_Fh/R_F^2 + R_Fh$ 

Where,

$$g=~{GM\over R_E^2}$$
 = 9.8 ms<sup>-2</sup>

 $V^2 = 2gR_E^2h/R_E^2+R_Eh$ 

$$\Rightarrow~v^2=~rac{2g~R_E~h}{R_E+h}$$



Therefore,  $v^2 (R_E + h) = 2gR_Eh$ 

 $\Rightarrow v^2 R_E = h (2g R_E - v^2)$ 

 $\Rightarrow h = rac{R_E \ v^2}{2gR_E - v^2} = rac{(6.4 imes 10^6) imes (5 imes 10^3)^2}{2 imes 9.8 imes 6.4 imes 10^6 - (5 imes 10^3)^2}$ 

 $\Rightarrow$  h = 1.6 × 10<sup>6</sup> m

Therefore, the missile reaches at height of  $1.6 \times 10^6$  m from the surface.

Now, the distance from the center of the earth =  $h + R_E = 1.6 \times 10^6 + 6.4 \times 10^6 = 8.0 \times 10^6 m$ 

Therefore, the greatest height the missile can attain before falling back to the earth is  $1.6 \times 10^6$  m and the final distance of the missile from the center of the earth is  $8.0 \times 10^6$  m

# Q.18. The escape speed of a projectile on the earth's surface is 11.2 km s<sup>-1</sup>. A body is projected out with thrice this speed. What is the speed of the body far away from the earth? Ignore the presence of the sun and other planets.

#### Solution:

Given, Escape speed of the projectile on the Earth's surface,  $V_e = 11.2$  km/s Speed of projection of the body,  $v = 3Ve = 3 \times 11.2 = 33.6$  km/s Let v and v' be the speed of the body at the time of projection and at a point far from the earth. **At the time of projection** Initial kinetic energy of the body =  $1/2mv^2$ Initial gravitational potential energy of the body =  $-GM_em/R_e$  $M_e$  is the mass of the Earth  $R_e$  is the radius of the Earth

At a larger distance from the earth surface KE of the body =  $1/2mv^{2}$ The gravitational potential energy of the body = 0

According to law of conservation of energy Total energy at the point of projection = total energy at very far from the earth's surface.  $1/2mv^2 + (-GM_em/Re) = 1/2mv'^2$   $1/2mv'^2 = 1/2mv^2 - GM_em/R_e$ —(1) If V<sub>e</sub> is the escape velocity, then,  $1/2mV_e^2 = GM_em/R_e$ —(2) Substituting (2) in (1)

```
Substituting (2) iff (1)

1/2mv^2 = 1/2mv^2 - 1/2mV_e^2

v^2 = v - V_e^2

= (3V_e)^2 - V_e^2

= 8V_e^2
```



 $v'^2 = 8V_e^2$   $v' = \sqrt{8} \times V_e$   $v = 2 \times 1.414 \times 11.2$  km/s = 31.68 km/s Speed of the body far away from the earth = 31.68 km/s

Q. 19. A satellite orbits the earth at a height of 400 km above the surface. How much energy must be expended to rocket the satellite out of the earth's gravitational influence? Mass of the satellite = 200 kg; mass of the earth =  $6.0 \times 10^{24}$  kg; radius of the earth =  $6.4 \times 10^{6}$  m; G =  $6.67 \times 10^{-11}$  N m<sup>2</sup> kg<sup>-2</sup>

#### Solution:

Height of the satellite, h = 400 km = 4 × 10<sup>5</sup> m Mass of the Earth, M = 6.0 × 10<sup>24</sup> kg Mass of the satellite, m = 200 kg Radius of the Earth, R<sub>e</sub> = 6.4 × 10<sup>6</sup> m Total energy of the satellite at height h = kinetic energy + potential energy =  $(1/2)mv^2$  + [-GmM<sub>e</sub>/(R<sub>e</sub> + h)]

Orbital velocity of the satellite,  $v=\sqrt{rac{GM_e}{R_e+h}}$ 

Total energy of height, h =  $\frac{1}{2} \frac{GM_em}{R_e+h} - \frac{GM_em}{R_e+h}$ 

Total Energy=  $-\frac{1}{2} \frac{GM_em}{R_e+h}$ 

The negative sign indicates that the satellite is bound to the earth. This is known as the binding energy of a satellite.

The energy required to send the satellite out of its orbit = - (Bound energy)

$$= \frac{1}{2} \frac{GM_em}{R_e+h}$$

Putting values of all terms.

$$=\frac{6.67\times10^{-11}\times6\times10^{24}\times200}{2(6.4\times10^{6}+4\times10^{5})}$$

= 5.9 × 10<sup>9</sup> J

Q. 20. Two stars each of one solar mass (=  $2 \times 10^{30}$  kg) are approaching each other for a headon collision. When they are a distance  $10^9$  km, their speeds are negligible. What is the speed with which they collide? The radius of each star is  $10^4$  km. Assume the stars to remain undistorted until they collide. (Use the known value of G).

#### Solution:

Mass of each star,  $M = 2 \times 10^{30}$  kg



Radius of each star.  $R = 10^4 \text{ km} = 10^7 \text{ m}$ Distance between the stars,  $r = 10^9 \text{ km} = 10^{12} \text{ m}$ Initial potential energy of the system = -GMm/r ——(1) Total K.E. of the stars =  $1/2Mv^2 + 1/2Mv^2 = Mv^2$ where v is the speed of stars with which they collide. The distance between the centres of the stars at collision r = 2 R. Therefore, the final potential energy of two stars when they are close to each other = -GMm/2R Thus, the total energy of the two stars just before collision  $E = Mv^2 - GMm/2R$ Since the energy is conserved, the initial energy is equal to the final energy  $Mv^2$ -GMm/2R = -GMm/r  $v^2 = (Gm/2R) - (Gm/r)$ = Gm (1/2R - 1/r)  $= 6.67 \times 10^{-11} \times 2 \times 10^{30} [(1/2 \times 10^7) - (1/10^{12})]$  $v^2 = 6.67 \times 10^{12}$  $v = 2.58 \times 10^6 \text{ m/s}$ 

Q.21: Two heavy spheres each of mass 100 kg and radius 0.10 m are placed 1.0 m apart on a horizontal table. What is the gravitational force and potential at the midpoint of the line joining the centres of the spheres? Is an object placed at that point in equilibrium? If so, is the equilibrium stable or unstable?

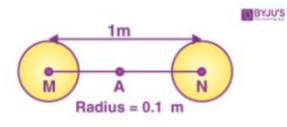
#### Solution:

Given:

Radius of spheres, R = 0.10 m

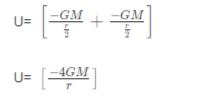
Distance between two spheres, r = 1.0 m

Mass of each sphere, M = 100 kg



From the above figure, 'A' is the mid-point and since each sphere will exert the gravitational force in the opposite direction. Therefore, the gravitational force at this point will be zero.

Gravitational potential at the midpoint (A) is;





$$U= \left[\frac{-4 \times (6.67 \times 10^{-11}) \times (1000)}{1.0}\right] \implies U= -2.668 \text{ x } 10^{-7} \text{ J /kg}$$

Therefore, the gravitational potential and force at the mid-point of the line connecting the centres of the two spheres is =  $-2.668 \times 10^{-7} \text{ J/kg}$ 

The net force on an object, placed at the mid-point is zero. However, if the object is displaced even a little towards any of the two bodies it will not return to its equilibrium position. Thus, the body is in an unstable equilibrium.

Q.22: As you have learnt in the text, a geostationary satellite orbits the earth at a height of nearly 36,000 km from the surface of the earth. What is the potential due to earth's gravity at the site of this satellite? (Take the potential energy at infinity to be zero). Mass of the earth =  $6.0 \times 10^{24}$  kg, radius = 6400 km.

Solution:

Given:

Radius of the Earth,  $R = 6400 \text{ km} = 0.64 \times 10^7 \text{ m}$ 

Mass of Earth,  $M = 6 \times 10^{24} \text{ kg}$ 

Height of the geostationary satellite from earth's surface, h = 36000 km = 3.6 x 10<sup>7</sup> m

Therefore, gravitational potential at height 'h' on the geostationary satellite due to the earth's gravity:

$$G_P = \frac{-GM}{R+h}$$

$$\Rightarrow G_{p} = \frac{-(6.67 \times 10^{-11}) \times (6 \times 10^{24})}{(0.64 \times 10^{7}) + (3.6 \times 10^{7})}$$

$$\Rightarrow$$
 Gp =  $\frac{-40.02 \times 10^{13}}{4.24 \times 10^7}$  = -9.439 × 10<sup>6</sup> J/Kg

Therefore, the gravitational potential due to Earth's gravity on a geostationary satellite orbiting earth is

-9.439 × 10<sup>6</sup> J/Kg

Q.23: A star 2.5 times the mass of the sun and collapsed to a size of 12 km rotates with a speed of 1.2 rev. per second. (Extremely compact stars of this kind are known as neutron stars. Certain stellar objects called pulsars belong to this category). Will an object placed on its equator remain stuck to its surface due to gravity? (mass of the sun =  $2 \times 10^{30}$  kg).

#### Solution:

Any matter/ object will remain stuck to the surface if the outward centrifugal force is lesser than the inward gravitational pull.



Gravitational force,  $f_{G} = \frac{GM \ m}{R^2}$  [Neglecting negative sign]

#### Here,

M = Mass of the star =  $2.5 \times 2 \times 10^{30} = 5 \times 10^{31}$  kg m = Mass of the object R = Radius of the star = 12 km =  $1.2 \times 10^4$  m

Therefore, f\_G =  $\frac{(6.67 \times 10^{-11}) \times (5 \times 10^{31}) m}{(1.2 \times 10^4)^2} = 1.334 \times 10^{13} m N$ 

Now, Centrifugal force,  $f_c = m r \omega^2$ Here,  $\omega = Angular$  speed =  $2\pi v$ v = Angular frequency = 10 rev s<sup>-1</sup>  $f_c = m R (2\pi v)^2$ 

 $f_c = m \times (1.2 \times 10^4) \times 4 \times (3.14)^2 \times (1.2)^2 = (6.82 \times 10^5 m) N$ 

As  $f_G > f_C$ , the object will remain stuck to the surface of black hole.

Q. 24. A spaceship is stationed on Mars. How much energy must be expended on the spaceship to launch it out of the solar system? Mass of the space ship = 1000 kg; mass of the sun =  $2 \times 10^{30}$  kg; mass of mars =  $6.4 \times 10^{23}$  kg; radius of mars = 3395 km; radius of the orbit of mars =  $2.28 \times 10^8$  km; G =  $6.67 \times 10^{-11}$  N m<sup>2</sup>kg<sup>-2</sup>.

#### Solution:

Mass of the spaceship,  $m_s = 1000 \text{ kg}$ Mass of the Sun,  $M=2 \times 10^{30} \text{kg}$ Mass of Mars,  $m_m = 6.4 \times 10^{23} \text{kg}$ Radius of orbit of Mars,  $R=2.28 \times 10^{11} \text{ m}$ Radius of Mars,  $r=3395 \times 10^3 \text{ m}$ Universal gravitational constant,  $G=6.67 \times 10^{-11} \text{Nm}^2 \text{kg}^{-2}$ 

The potential energy of the spaceship due to the gravitational attraction of the Sun, Us = $-GMm_s/R$ Potential energy of the spaceship due to the gravitational attraction of Mars, U<sub>m</sub>= $-Gm_mm_s/r$ 

Total energy of the spaceship,  $E = U_m + U_s = [-GMm_s/R] + [-Gm_mm_s/r]$ 

The negative sign indicates that the satellite is bound to the system. Energy required to launch the spaceship out of the solar system =-(total energy of the spaceship)

$$- E = [GMm_{s}/R] + [Gm_{m}m_{s}/r]$$

$$= Gm_s(M/R + m_m/r)$$

=  $6.67 \times 10^{-11} \times 10^3 \times \left(\frac{2 \times 10^{30}}{2.28 \times 10^{11}} + \frac{6.4 \times 10^{23}}{3.395 \times 10^6}\right)$ 

= 5. 91 x 10<sup>11</sup> J



Q.25. A rocket is fired 'vertically' from the surface of mars with a speed of 2 km s<sup>-1</sup>. If 20% of its initial energy is lost due to martian atmospheric resistance, how far will the rocket go from the surface of mars before returning to it? Mass of mars =  $6.4 \times 10^{23}$  kg; radius of mars = 3395 km; G =  $6.67 \times 10^{-11}$  N m<sup>2</sup> kg<sup>-2</sup>.

#### Solution:

Speed of the rocket fired from the surface of mars (v) = 2 km/s

Mass of the rocket = m Mass of the Mars (M) =  $6.4 \times 10^{23}$  Kg Radius of the Mars (R) = 3395 km =  $3.395 \times 10^{6}$  m

Initial Potential energy = - GMm/R Initial kinetic energy of the rocket = 1/2 mv<sup>2</sup>

Total initial energy =  $1/2 \text{ mv}^2 - \text{GMm/R}$ 

Due to atmospheric resistance, 20% of the kinetic energy is lost by the rocket. The remaining Kinetic energy= 80% of  $1/2mv^2$ =  $2/5 mv^2$ =  $0.4 mv^2$  ——(1)

When the rocket reaches the highest point, at the height h above the surface the kinetic energy will be zero and the potential energy is equal to - GMm/(R+h)

Applying Law of conservation of energy.  $- GMm/(R+h) = - GMm/R + (0.4) mv^2$ 

 $GM/(R+h) = 1/R [GM - 0.4Rv^2]$ (R+h/R) =  $GM/[GM - 0.4Rv^2]$ 

 $h/R = {GM/[GM - 0.4Rv^2]} - 1$ 

 $h/R = (0.4Rv^2/GM - 0.4Rv^2)$ 

 $h = (0.4R^2v^2/GM - 0.4Rv^2)$ 

 $h = \frac{0.4 \times (2 \times 10^3) \times (3.395 \times 10^6)^2}{6.67 \times 10^{-11} \times 6.4 \times 10^{23} - 0.4 \times (2 \times 10^3)^2 \times 3.395 \times 10^6}$ 

h = 495 km