

GATE 2022 General Aptitude

Q.1 – Q.5 Carry ONE mark each.

Q.1	After playing hours of tennis, I am feeling tired to walk back.
(A)	too / too
(B)	too / two
(C)	two / two
(D)	two / too

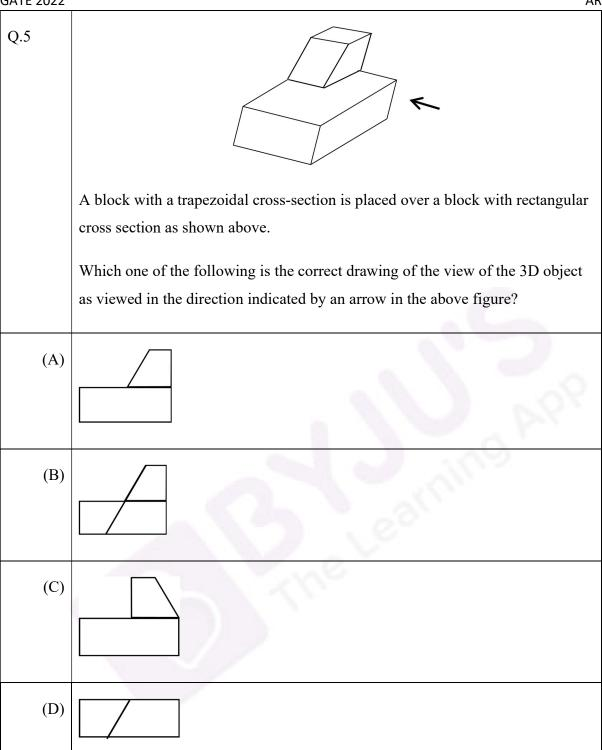
Q.2	The average of the monthly salaries of M, N and S is ₹ 4000. The average of the monthly salaries of N, S and P is ₹ 5000. The monthly salary of P is ₹ 6000. What is the monthly salary of M as a percentage of the monthly salary of P?
(A)	50%
(B)	75%
(C)	100%
(D)	125%



अभियांत्रिकी स्नातक अध्यानता स्त्रीका		To any disease
GATE 2022		AR

JATE ZUZZ	Ar
Q.3	A person travelled 80 km in 6 hours. If the person travelled the first part with a uniform speed of 10 kmph and the remaining part with a uniform speed of 18 kmph. What percentage of the total distance is travelled at a uniform speed of 10 kmph?
(A)	28.25
(B)	37.25
(C)	43.75
(D)	50.00

Q.4	Four girls P, Q, R and S are studying languages in a University. P is learning French and Dutch. Q is learning Chinese and Japanese. R is learning Spanish and French. S is learning Dutch and Japanese.
	Given that: French is easier than Dutch; Chinese is harder than Japanese; Dutch is easier than Japanese, and Spanish is easier than French.
	Based on the above information, which girl is learning the most difficult pair of languages?
(A)	P
(B)	Q
(C)	R
(D)	S





Q. 6 – Q. 10 Carry TWO marks each.

Q.6	Humans are naturally compassionate and honest. In a study using strategically placed wallets that appear "lost", it was found that wallets with money are more likely to be returned than wallets without money. Similarly, wallets that had a key and money are more likely to be returned than wallets with the same amount of money alone. This suggests that the primary reason for this behavior is compassion and empathy. Which one of the following is the CORRECT logical inference based on the information in the above passage?
(A)	Wallets with a key are more likely to be returned because people do not care about money
(B)	Wallets with a key are more likely to be returned because people relate to suffering of others
(C)	Wallets used in experiments are more likely to be returned than wallets that are really lost
(D)	Money is always more important than keys

Q.7	A rhombus is formed by joining the midpoints of the sides of a unit square.	
	What is the diameter of the largest circle that can be inscribed within the	
	rhombus?	
(A)	$\frac{1}{\sqrt{2}}$	
(B)	$\frac{1}{2\sqrt{2}}$	
(C)	$\sqrt{2}$	
(D)	$2\sqrt{2}$	

Q.8 An equilateral triangle, a square and a circle have equal areas.

What is the ratio of the perimeters of the equilateral triangle to square to circle?

- (A) $3\sqrt{3}:2:\sqrt{\pi}$
- (B) $\sqrt{(3\sqrt{3})}:2:\sqrt{\pi}$
- (C) $\sqrt{\left(3\sqrt{3}\right)}:4:2\sqrt{\pi}$
- $\sqrt{\left(3\sqrt{3}\right)}:2:2\sqrt{\pi}$ (D)



Q.9	Given below are three conclusions drawn based on the following three statements.
	Statement 1: All teachers are professors.
	Statement 2: No professor is a male.
	Statement 3: Some males are engineers.
	Conclusion I: No engineer is a professor.
	Conclusion II: Some engineers are professors.
	Conclusion III: No male is a teacher.
	Which one of the following options can be logically inferred?
(A)	Only conclusion III is correct
(B)	Only conclusion I and conclusion II are correct
(C)	Only conclusion II and conclusion III are correct
(D)	Only conclusion I and conclusion III are correct



Q.10	In a 12-hour clock that runs correctly, how many times do the second, minute, and hour hands of the clock coincide, in a 12-hour duration from 3 PM in a day to 3 AM the next day?	
(A)	11	
(B)	12	
(C)	144	
(D)	2	



PART A: Common FOR ALL CANDIDATES

Q.11 – Q .28 Carry ONE mark Each

Q.11	The <i>concentric circles</i> in a sun-path diagram represent
(A)	Altitude angle
(B)	Azimuth angle
(C)	Day of the year
(D)	Hour of the day
	- 0 1 0 0 0 0 0 0 0 0 0 0 0 0 0 0 0 0 0
Q.12	The operational guidelines on Credit Linked Subsidy Scheme for Economically Weaker Sections (EWS), January 2017, by the erstwhile Ministry of Housing & Urban Poverty Alleviation, Government of India, defines <i>EWS households</i> as those having an annual income up to (in Indian Rupees).
(A)	2,00,000
(B)	2,50,000
(C)	3,00,000
(D)	3,50,000

Q.13	Which of the following is a <i>Vector Graphics Software</i> ?
(A)	Inkscape
(B)	Odeon
(C)	Adobe Dreamweaver
(D)	DesignBuilder
Q.14	The main cable of a suspension bridge supports the deck with hangars. These hangars are equidistant along the length of the bridge and represent a uniformly distributed load. Assuming the cable to be <i>weightless</i> as compared to the applied loading, the best approximation of the shape that the cable takes for this loading is a
(A)	Catenary curve
(B)	Circular arc
(C)	Parabolic curve
(D)	Hyperbolic curve

Graduate Aptitude Test in Engineering

GATE 20	22
Q.15	Arrange the following road types in <i>descending order</i> of accessibility. (P) Arterial Road (Q) Expressway
	(R) Collector Road
	(S) Local Street
(A)	Q-P-R-S
(B)	S-R-P-Q
(C)	S-P-R-Q
(D)	P-Q-S-R

Q.16	The following <i>two-dimensional</i> visual composition represents
(A)	Interlocking
(B)	Intersecting
(C)	Interlacing
(D)	Interpenetrating
	6311.
Q.17	The Golden Ratio refers to
(A)	1:√2
(B)	$2:(1+\sqrt{5})$
(C)	1:1
(D)	16:9

Q.18	Hogarth's <i>Line of Beauty</i> is a
(A)	Horizontal straight line
(B)	Zigzag line
(C)	Vertical straight line
(D)	Serpentine line
Q.19	Which of the following sites were added to <i>Ramsar List</i> in the year 2020?
(A)	Ashtamudi Wetland
(B)	Asan Conservation Reserve
(C)	Chilika Lake
(D)	Lonar Lake



Q.20	Which of the following help(s) in keeping <i>direct solar radiation</i> out of the building?
(A)	Mashrabiya
(B)	Badgir
(C)	Malquf
(D)	Chajja
Q.21	As per the <i>Handbook of Professional Documents 2015</i> , Council of Architecture, India, architects are liable
(A)	If the building is used for any other purpose than the one for which it was designed
(B)	If any unauthorised changes or illegal modifications are made by the owner(s)/occupant(s)
(C)	If the client suffers damage/loss due to lack of proper professional service
(D)	If the architect fails to attain the standard of care as prescribed by law

Q.22	As per the United Nations <i>Transforming our world: The 2030 agenda for sustainable development</i> , 2015, which of the following Sustainable Development Goals (SDGs) <i>directly address</i> water related issues?
(A)	SDG-1
(B)	SDG-4
(C)	SDG-6
(D)	SDG-14
Q.23	For a masonry section, the line of action of force shifts to incorporate the effects of lateral forces and induced moments. Consider a masonry section of width 600 mm. Assuming a zero tensile stress capacity and a linear stress-strain response for the entire domain of loading, the minimum value of eccentricity at which the section will crack (in mm, rounded off to one decimal place) is
Q.24	The maximum and minimum indoor dry bulb temperature of a room are 38 °C and 34 °C, respectively. If the corresponding outdoor maximum and minimum dry bulb temperature are 42 °C and 30 °C, respectively, then the <i>thermal damping</i> of the room (in percentage, <i>rounded off to two decimal places</i>) is
Q.25	A building site measures 96 sq.cm on a scale of 1:12500. The actual area it represents (in hectare, in integer) is



Q.26	An off-street car parking lot contains a total of 75 bays. If the parking lot was used by 687 cars over a period of 12 hours, the average parking turn-over of the parking lot (in vehicles per hour per bay, rounded off to two decimal places) is
Q.27	The hydraulic radius of the following rectangular open drainage section (in mm, rounded off to two decimal places) is
	Water Level Water Level
Q.28	A town with 0.45 million population sends its <i>entire organic waste</i> to a composting site on a daily basis through a truck of 15 ton carrying capacity. Assume total waste generated per capita per day is 0.21 kg and 40% of the total waste is organic waste. The minimum number of <i>weekly round trips</i> required by the truck (<i>in integer</i>) will be

Q.29 – Q .49 Carry TWO marks Each

Q.29	The correct sequence of the following <i>Construction Project Development stages</i> , as per the National Building Code of India 2016 is
	(P) Resource Planning
	(Q) Project Inception
	(R) Commissioning and Handing over
	(S) Tendering
	(T) Site Survey and Soil Investigation
	(U) Selection of Construction Methodology
(A)	P-Q-R-T-U-S
(B)	T-Q-R-U-S-P
(C)	Q-T-U-P-S-R
(D)	Q-T-P-S-U-R



Q.30	Match the aspects in	Group I w	vith the correspo	nding items	in Group II .
------	----------------------	-----------	-------------------	-------------	----------------------

Group I		Group II	
(P)	Fire safety	(1)	Intruder alarm
(Q)	Seismic safety	(2)	Zero-strength barrier
(R)	Water efficiency	(3)	Stair lift
(S)	Accessible design	(4)	Aerator
		(5)	Auxiliary damper

- (A) P-4, Q-5, R-2, S-3
- (B) **P-5**, **Q-1**, **R-4**, **S-2**
- (C) **P-2**, **Q-4**, **R-5**, **S-1**
- (D) P-2, Q-5, R-4, S-3

Q.31 Match the States in **Group I** with the corresponding Vernacular Building Typologies in **Group II**

	Group I		Group II
(P)	Kerala	(1)	Morung
(Q)	Jharkhand	(2)	Pol
(R)	Nagaland	(3)	Dhumkuria
(S)	Gujarat	(4)	Nalukettu
		(5)	Ghotul

- (A) P-4, Q-5, R-3, S-2
- (B) | P-5, Q-1, R-2, S-4 |
- (C) P-5, Q-3, R-1, S-4
- (D) P-4, Q-3, R-1, S-2

Q.52 Mater the examples in Group I with their corresponding typotogies in Group I	Q.32	ne examples in Group I with their corresponding typologies in Grou	р II.
---	------	--	-------

	Group I		Group II
(P)	Navi Mumbai	(1)	Counter Magnet
(Q)	Hissar	(2)	Urban Agglomeration
(R)	Greater Mumbai	(3)	Satellite Town
(S)	Delhi-Mumbai Industrial Corridor	(4)	University Town
		(5)	Investment Region

- P-2, Q-1, R-4, S-5 (A)
- (B) P-4, Q-2, R-5, S-3
- (C) P-3, Q-1, R-2, S-5
- (D) P-3, Q-5, R-1, S-4



Q.33	Match the <i>Place(s)/Event(s)</i> in Group I with the corresponding
	Heritage Significance/Characteristics in Group II.

	Group I		Group II	
(P)	Chhatrapati Shivaji Terminus, Mumbai	(1)	A long interaction between people and the landscape	
(Q)	Kumbh Mela	(2)	Cultural routes	
(R)	Walled City of Jaipur	(3)	Victorian Gothic revival and traditional Indian features	
(S)	Rock Shelters of Bhimbetka	(4)	Intangible cultural heritage	
		(5)	Traditional human settlement, land use reflecting an interchange of ancient Hindu and Mughal ideas	

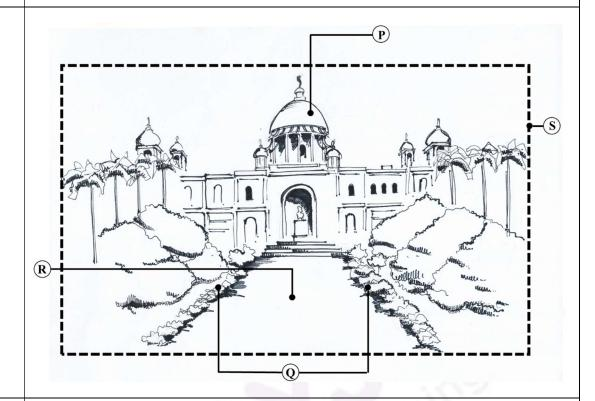
- (A) P-1, Q-4, R-3, S-2
- (B) P-3, Q-4, R-5, S-1
- (C) P-2, Q-3, R-4, S-1
- (D) P-3, Q-2, R-5, S-4

Q.34	Match the <i>Urban Design Concepts</i> in Group I with their corresponding <i>Proponents</i>
	in Group II.

	Group I		Group II	
(P)	Vertical theory of Urban Design	(1)	Ian Bentley	
(Q)	Theory of Responsive Environments	(2)	Gordon Cullen	
(R)	Serial Vision	(3)	Norman Pressman	
(S)	Winter Urbanism	(4)	Ken Yeang	
		(5)	Paul Oliver	

- (A) P-1, Q-2, R-3, S-4
- (B) P-4, Q-1, R-2, S-3
- P-4, Q-3, R-5, S-1(C)
- (D) P-5, Q-4, R-2, S-3

Q.35 In the following sketch, P, Q, R, and S refer to elements of an urban space. Identify P, Q, R, S.



- (A) P-Path, Q-Vista, R- Edge, S-Landmark
- (B) P-Vista, Q-Edge, R- Landmark, S-Path
- (C) P-Landmark, Q-Vista, R- Path, S-Edge
- (D) P-Landmark, Q-Edge, R- Path, S-Vista



GATES **GATE 2022**

`	As per the URDPFI Guidelines 2015, match the type of <i>Health Care Facilities</i> in Group I to the corresponding <i>population served per unit</i> in Group II .
	Group 1 to the corresponding population 22, 100 per min in Group 12.

	Group I		Group II	
(P)	Multi-Speciality Hospital	(1)	15,000	
(Q)	Dispensary	(2)	50,000	
(R)	Veterinary Hospital	(3)	1,00,000	
(S)	General Hospital	(4)	2,50,000	
		(5)	5,00,000	

- (A) P-1, Q-2, R-3, S-4
- (B) P-3, Q-1, R-5, S-4
- (C) P-4, Q-3, R-5, S-2
- (D) P-5, Q-1, R-2, S-3

Q.37	Match the pla	an forms in	Group I	with	their	corresponding	project	names	in
	Group II.								

	Group I		Group II
(P)		(1)	New Parliament of Egypt, Cairo
(Q)		(2)	Apple Park Campus, California
(R)		(3)	Commerzbank, Frankfurt
(S)		(4)	30 St. Mary Axe, London
		(5)	Parliament Building, Dhaka

(A)	P-3,	Q-5,	R-4,	S-2

- (B) P-4, Q-2, R-1, S-5
- (C) P-1, Q-2, R-3, S-4
- (D) P-3, Q-5, R-1, S-2

Q.38	Match the Biosphere reserves in India in Group I with their corresponding locations
	in Group II.

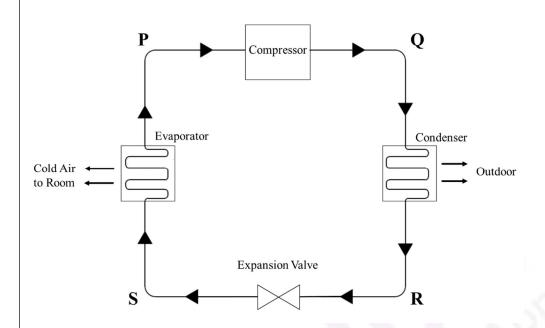
	Group I	Group II	
(P)	Agasthyamala Biosphere Reserve	(1)	Western Himalayan region, Himachal Pradesh
(Q)	Nokrek Biosphere Reserve	(2)	Western Ghats, Kerala and Tamil Nadu
(R)	Cold desert Biosphere Reserve	(3)	Tura range, Meghalaya
(S)	Simlipal Biosphere Reserve	(4)	Kachchh, Rajkot, Surendranagar, and Patan districts, Gujarat
		(5)	Mayurbhanj district, Odisha

- (A) P-2, Q-1, R-4, S-3
- (B) **P-2**, **Q-3**, **R-1**, **S-5**
- (C) P-3, Q-1, R-4, S-5
- (D) **P-4**, **Q-5**, **R-1**, **S-3**

Q.39	In traditional Persian context, qanat system refers to
(A)	An underground water-way, tunnelled and channelled
(B)	A system where water is raised by a series of scoops fixed to a moving belt stretched between two wheels
(C)	A method of conducting water from a source-well rather than raising it
(D)	A system where water is conducted from enclosure to enclosure by straightforward gravity fall
Q.40	Which of the following is/are classified as the Principles of Universal Design?
(A)	Perceptible Information
(B)	Tolerance for Error
(C)	Occult Balance
(D)	Simple and Intuitive Use

Q.41	As per the URDPFI Guidelines 2015, which of the following Organoleptic and Physical parameters comply with the acceptable limit requirements of <i>drinking water quality</i> ?
(A)	Colour: Maximum 5 Hazen units
(B)	Turbidity: Maximum 1 NTU
(C)	pH Value: Minimum 10
(D)	Total Dissolved Solids: Maximum 500 mg/l
	The Learning App

Q.42 In an ideal *air-conditioning cycle* shown below, which of the following statement(s) is/are *true* in the segments **P**, **Q**, **R**, **S**?



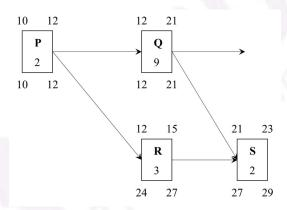
- (A) P: Vapour at low pressure
- (B) **Q**: Vapour at low pressure
- (C) R: Liquid at high pressure
- (D) S: Liquid-Vapour mixture at low pressure

Q.43	Which of the following is/are the characteristic(s) of a Mughal Garden?				
(A)	Symmetrical and geometrical				
(B)	Fountain and channelled water				
(C)	Winding road and untrimmed vegetation				
(D)	Vista with terminal building				
Q.44	As per the Central Pollution Control Board's National Air Quality Index (AQI) of India 2014, which of the following statement(s) is/are true?				
(A)	AQI is computed considering 8-hourly value of CO				
(B)	AQI is computed considering 2-hourly value of PM2.5				
(C)	AQI considers the O ₃ concentrations				
(D)	AQI considers the CO ₂ concentrations				
<u> </u>					

Q.45	The decadal population data of a city are given in the following Table. The domestic
	water consumption of the city is estimated to be 175 litres per capita per day in the
	year 2041. Considering 2011 population as the base year and using arithmetic growth
	method of population forecasting, the daily domestic water demand of the city in the
	year 2041 (in million litres per day, rounded off to two decimal places) will be
	your 2011 (in minor per only, reminor off to the decimal places) will be

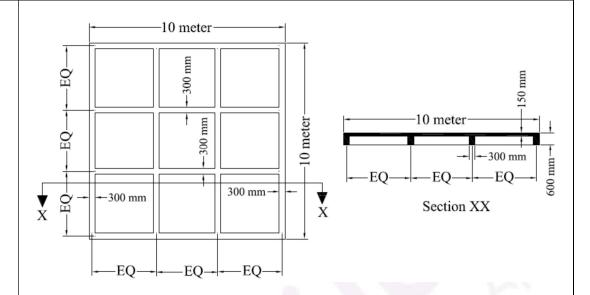
Year	1981	1991	2001	2011
Population	1,80,750	1,95,850	2,15,300	2,45,450

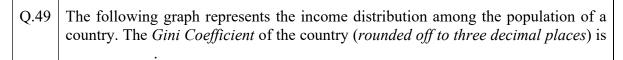
Q.46 The activity duration, early start, early finish, late start, and late finish (in weeks) for activities **P**, **Q**, **R**, and **S** are shown in the following figure. The *interfering float* of activity **R** (in weeks, *in integer*) is ______.

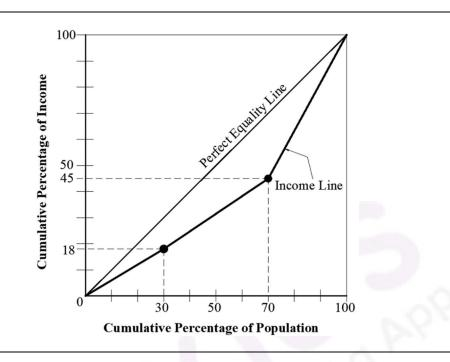


Q.47 A 230 mm thick brick wall of 10 m length and 3 m height is built using a *Flemish bond*. The size of the bricks used is 230 mm x 112.5 mm x 70 mm. Assuming a mortar thickness of 5 mm, the number of bricks required (*in integer*) is ______.

Q.48 The reflected ceiling plan and section of a reinforced cement concrete roof are shown in the following Figure. All the beams are 300 mm wide, 600 mm deep (including 150 mm slab) equidistantly placed center to center. Assuming 1% of concrete volume is occupied by reinforcement bars, the volume of concrete (in cubic meters, rounded off to two decimal places) is _______.









PART B1: FOR Architecture CANDIDATES ONLY

Q.50 – Q.56 Carry ONE mark Each

Q.50	Which of the following processes is used for <i>surface treatment of metals</i> ?
(A)	Soldering
(B)	Thermoplating
(C)	Extrusion
(D)	Riveting
	20 D P P
Q.51	Among the following monuments of ancient Greece, the only Octastyle Peripteral temple with eight towering Doric columns lining both east and west facades is
(A)	Temple of Athena
(B)	Temple of Apollo
(C)	The Parthenon
(D)	Temple of Horus

Q. 52	An Ultrasonic Pulse Velocity (UPV) test was done on a hardened concrete element using a direct transmission method as per IS 516 (Part 5/Section 1): 2018. The distance between the transducer and receiver was 600 mm. The time taken for the induced wave to travel this distance is measured as 0.18 milliseconds. Based on the following Table, the <i>concrete quality grading</i> is							
		Velocity (km/s) – cross probing	Concrete quality grading					
		Above 4.4	Excellent					
		3.75 – 4.4	Good					
		3.0 – 3.75	Doubtful					
		Less than 3.0	Poor					
(A)	Excellent							
(B)	Good							
(C)	Doubtful							
(D)	Poor							
Q.53	Which of the following is/are example(s) of <i>Tomb Architecture</i> of Ancient Egypt?							
(A)	Step Pyramid of Zoser, Sakkara							
(B)	Great Temple of Abu-Simbel							
(C)	Temple of Khons, Karnak							
(D)	Mastabas of Gizeh							

Q.54	If Aluminium: Anodisation: Glazing: X, which of the following choices represent X?
(A)	Hard coating
(B)	External cement plastering
(C)	Tempering
(D)	Free-standing vertical greening
Q.55	A blackbody radiant heating panel of 5 m ² surface area at 35 °C surface temperature is located 1 m away from a 1 m ² surface at 20 °C. The Stefan-Boltzmann constant is 5.6703×10 ⁻⁸ W m ⁻² K ⁻⁴ . The rate of radiant heat emission by the radiant heating panel (in W, <i>rounded off to two decimal places</i>) is
Q.56	A hypothetical truss comprising of <i>weightless members</i> is shown in the following Figure. Assuming tension to be positive and compression to be negative, the value of force in member TU (in kN, rounded off to one decimal place) is
	30 kN
	40 kN W U III III III III III III III III III

Page **37** of **55**

Q.47 – Q .55 Carry TWO marks Each

Q.47	Match the illustrations of Arch Types in Group I with their corresponding names
	in Group II.

	Group I		Group II
(P)		(1)	Venetian Arch
(Q)		(2)	Ogee Arch
(R)		(3)	Moorish Multifoil Arch
(S)		(4)	Corbelled Arch
	1991 L	(5)	Shouldered Arch

- (A) P-2, Q-3, R-1, S-4
- P-3, Q-1, R-2, S-5 (B)
- (C) P-3, Q-2, R-5, S-4
- (D) P-5, Q-4, R-3, S-1

		Group I	Group II		
	(P)	Indian Institute of Management Bangalore	(1)	Revathi Kamath	
	(Q)	Osho International Meditation Resort, Pune	(2)	Brinda Somaya	
	(R)	Nalanda International School, Vadodara	(3)	Roger Anger	
	(S)	Matrimandir, Auroville	(4)	B. V. Doshi	
			(5)	Hafeez Contractor	
P-4,	Q-5,]	R-2, S-3	1	V,	
P-4,	Q-1 ,]	R-5, S-2	4	Niles .	
P-2,	Q-4 ,]	R-5, S-1	. (31,	
P_3	O-5.	R-1, S-2			



		Group I		Group II		
	(P	(P) Welding		Glass		
	(Q	Spider Connector	(2)	Plastic		
	(R	Mortise and Tenor	n (3)	Brick		
	(S) Mortar	(4)	Steel		
			(5)	Timber		
)	P-3, Q-5, R-P-2, Q-3, R-P-2					
(C)	P-2, Q-3, R-	-5, S-1	J.)		
(D)	P-4, Q-1, R-	-5, S-3		59//		



Q.60	Match Group		Instruments in Group I	with the co	orresponding climate parameters in
			Group I		Group II
		(P)	Pyranometer	(1)	Humidity
		(Q)	Disdrometer	(2)	Wind
		(R)	Hygrometer	(3)	Solar Radiation
		(S)	Anemometer	(4)	Pressure
				(5)	Precipitation
(A)	P-3, Q	-5, R	a-1, S-2		100
(B)	P-3, Q	-4, R	2-5, S-2	. 9	10 066
(C)	P-5, Q	-3, R	2-2, S-4	J.	109
(D)	P-1, Q	-2, R	2-3, S-5	A	3killi
		d		le.	
Q.61	In trad	itiona	al <i>Indian temple architec</i>	cture, which	n of the following statement(s) is/are
		V,			
(A)	Jagam	ohan	a refers to a dancing hal	1	
(B)	Gopur	am re	efers to an entrance towe	er	
(C)	Char-c	chala	refers to a roof compose	ed of four t	riangular segments
(D)	Viman	a refe	ers to the structure over	the <i>Garbha</i>	griha

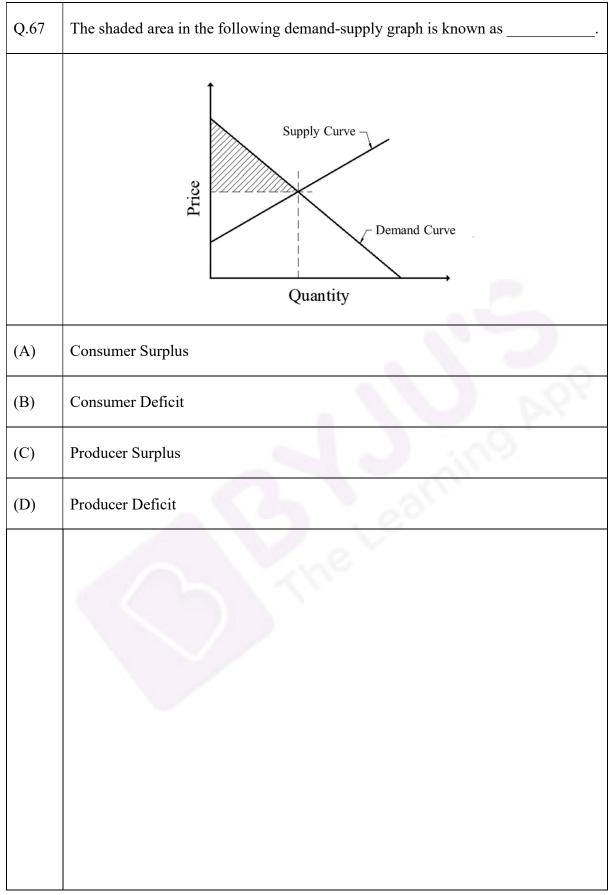
GATE 202	AR
Q.62	Which of the following factors impact Daylight Autonomy of a built space?
(A)	Orientation of building
(B)	Glare caused by daylight
(C)	Latitude and longitude of building location
(D)	Fenestration size
Q.63	For the beam shown in the following Figure, assuming a sagging moment (generating tensile stresses at the bottom fibre) as positive and a hogging moment (generating tensile stresses at the top fibre) as negative, the bending moment (in kN.m, rounded off to one decimal place) at section X-X is
	120 kN
	2 m — 2 m — 1 m — X 4 20 kN/m udl
	W Y Z

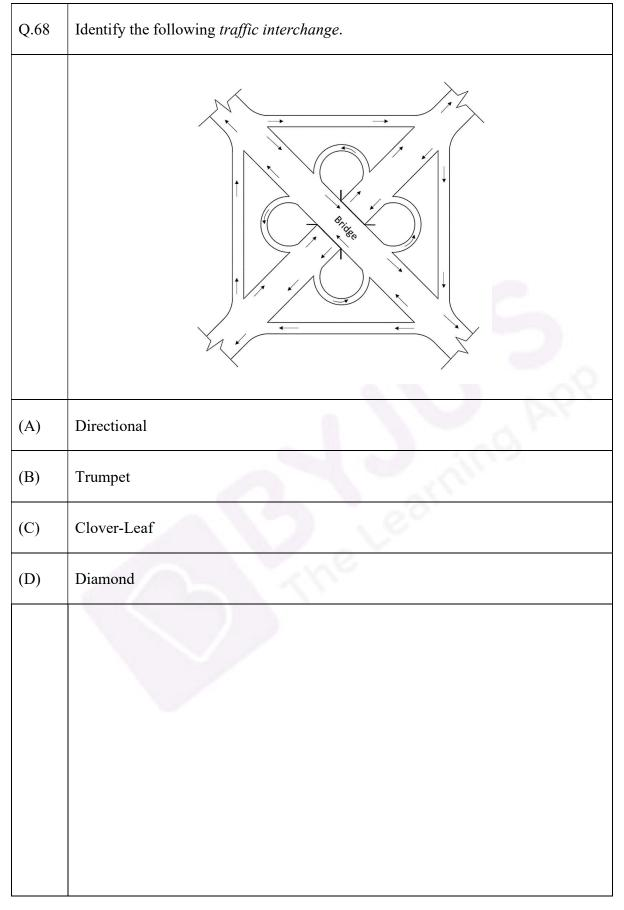
Q.64		e Reducti			-				ted below.
	63 Hz	125 Hz	250 Hz	500 Hz	1000 Hz	2000 Hz	4000 Hz	8000 Hz	16000 Hz
	0.1	0.2	0.5	0.5	0.7	0.8	0.8	0.9	0.9
Q.65	30 °C, and	d air velo	city of 0	.5 m/s.	Γhe <i>decre</i>	ease in Ti	ropical S	ummer İ	perature of ndex when places) is

PART B2: FOR Planning CANDIDATES ONLY

Q.66 – Q.72 Carry ONE mark Each

Q.66	Which of the following is the <i>National Electronic Toll Collection</i> System implemented by the National Payment Corporation of India?
(A)	e-Pass
(B)	E-ZPass
(C)	HashTag
(D)	FASTag







Q.69	Which of the following is/are Value Capture Method(s)?
(A)	Building construction fees
(B)	Fees for changing agricultural to non-agricultural land use
(C)	User charge
(D)	Premium on additional FSI/FAR
Q.70	Which among the following is/are model(s) of <i>Public-Private Partnership</i> (PPP) used for infrastructure projects?
(A)	BOLD
(B)	BOLT
(C)	BOOT
(D)	ВРОТ
Q. 71	The measured <i>spot speeds</i> (in km/h) of 10 vehicles from a traffic stream are 45, 35, 25, 51, 45, 38, 61, 42, 47, and 49. The <i>Time Mean Speed</i> of the traffic stream (in km/h, <i>rounded off to one decimal place</i>) is

Q. 72 In a township, the price of each house was 25,00,000 (in Indian Rupees) last month. The number of houses sold in a month (Q in thousands) is sensitive to the price of the house (P in Indian Rupees) and establishes a relationship as Q = 6685 - 0.00158P. If the price of each house increases by 20% in the current month, then the decrease in sale of the houses (in percentage, rounded off to two decimal places) compared to last month will be ______.

Q.73 – Q.81 Carry TWO marks Each

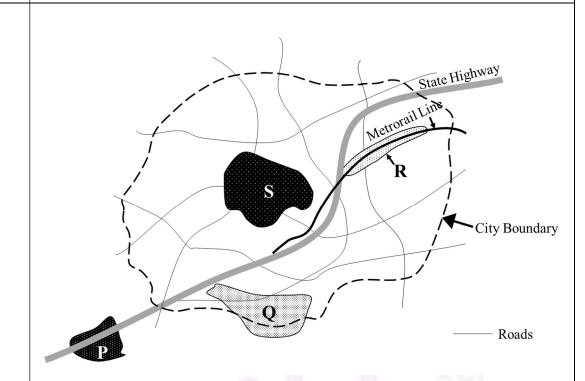
	Group I	Group II		
(P)	Logit model	(1)	Trip assignment	
(Q)	Greenshield model	(2)	Modal split	
(R)	Gravity model	(3)	Traffic flow	
(S)	Multiple regression model	(4)	Trip generation	
		(5)	Trip distribution	
	L		. 0 1	
P-2, Q-1, R	-5, S-4			
P-1, Q-5, R	-2, S-3	9		
2-2, Q-3, R	-5, S-4	9	Million	
P-5, Q-3, R	-4, S-2	0	531,	

	Group I		Group II		
(P)	James Q Wilson and George K. Kelling	(1)	Creative Class		
(Q)	Sherry Arnstein	(2)	Right to City		
(R)	Henry Lefebvre	(3)	Drive-in Culture		
(S)	Richard Florida	(4)	Ladder of Citizen Participation		
		(5)	Broken Window		
P-5, Q-4,		1	J. ming		
		he			



				Group II	
	(P)	Robert Park and Louis Wirth	(1)	Poverty Map	
	(Q)	Jacob August Riis	(2)	Cholera Map	
	(R)	Charles Booth	(3)	Tenement Shelter Photography	
	(S)	John Snow	(4)	Urban Ethnography	
			(5)	Underground Sewerage Systems	
(A)	P-4, Q-	3, R-1, S-2		190 (
(B)	P-4, Q-1, R-5, S-2				
(C)	P-5, Q-3, R-1, S-4				
(D)	P-4, Q-	3, R-5, S-1	0.		

Q.76 In the conceptual diagram of the city given below, **P**, **Q**, **R**, and **S** refer to urban patterns. Among the choices given below, the correct association is



- (A) P-Satellite town, Q-Urban fringe, R-TOD, S-Central Business District
- (B) P-Central Business District, Q-Satellite town, R-TOD, S-Urban fringe
- (C) P-Urban fringe, Q-TOD, R-Satellite town, S-Central Business District
- (D) P-Satellite town, Q-Central Business District, R-TOD, S-Urban fringe

OAIL 20	AI
Q.77	Which among the following is/are the component(s) of the assimilative <i>carrying capacity</i> of urban environment?
(A)	Air
(B)	Water
(C)	Economy
(D)	Soil
Q. 78	In the transportation network given below, P, Q, R, S, T, and U are the nodes and values mentioned on the links denote time in minutes. Which of the following options represent the <i>minimum spanning tree</i> ?
	$ \begin{array}{cccccccccccccccccccccccccccccccccccc$
(A)	PQ, QR, QT, TS, SU
(B)	PR, QR, RT, TU, SU
(C)	PQ, QR, RT, TS, SU
(D)	PQ, QR, RS, ST, TU
	1

Q.79	A vehicle count survey (in Passenger Car Unit) is conducted on a mid-block section of a road at regular intervals of 15 minutes from 8:00 AM to 10:00 AM. Based of the data given in Table below, the <i>Peak Hour Factor</i> (rounded off to two decimal places) for the given survey duration is					
			Time Interval	Passenger Car Unit		
			8:00 AM – 8:15 AM	212		
			8:15 AM – 8:30 AM	248		
			8:30 AM – 8:45 AM	272		
			8:45 AM – 9:00 AM	315		
			9:00 AM – 9:15 AM	337		
			9:15 AM – 9:30 AM	405		
			9:30 AM – 9:45 AM	320		
			9:45 AM – 10:00 AM	267		
Q.80	of the	ne scheme	has shown interest in a Towe e given in the following Tab and development (in Indian F	ole, the estimated Net Benef		
		Original plot size		500 Sq. m		
		Original land value		1200 Indian Rupees per Sq.m		
		Plot deduction for development		40%		
		Develop	oed land value	2800 Indian Rupees per Sq.m		
	Total betterment cost to be paid by the land owner			50% of the increased total land value		

2,90,000

3,30,000

Q.81	the follow	ving Table. If th Tresent Value (in	vs (in Indian Rupees) of a ne annual discount rate for an Indian Rupees, <i>rounded</i>	r the project is assumed t	o be 12%,
		Year	Annual Cash Outflow	Annual Cash Inflow	
		0	5,00,000	0	
		1	0	0	
		2	0	0	
		3	50,000	1,80,000	
		4	50,000	2,20,000	

50,000

0

5

6