



#### **Dear Student!**

#### Welcome to BYJU'S Friday Funday!

We are excited to introduce a new series on the Alphabet, which makes practising your ABCs a lot of fun. It has simple learning activities centred around one letter every week.


In this edition, we shall have fun with the letter 'J'.

#### Let's get started!

Activity 1:	All about 'J'	2
Activity 2:	Writing 'J' for Jellyfish	4
Activity 3:	Help the Jellyfish	6
Activity 4:	'J' words like Jellyfish	8
Activity 5:	Jellyfish Maths	10
Activity 6:	Teach jellyfish 'J' sound	11
Activity 7:	Fun with Jellyfish	12
Activity 8:	Make your own Jellyfish	18
Activity 9:	Colour me!	19

**Bonus - Stickers included** 

All about 'J'







Find and colour 'J' and 'j' Colour all the boxes with the letter 'J'

Writing 'J' for Jellyfish

#### 1. Instruction:

Trace the letter 'J' to practise your writing skills








Jellyfish



Jar




Practise your handwriting skills with the help of these jellyfish



Help the Jellyfish


#### 1. Instruction:

Match the jellyfish with its shadow






Which one of the following paths will lead to the jellyfish?




'J' words like Jellyfish

#### 1. Instruction:

Sort the words into their correct buckets








Jellyfish Maths

#### 1. Instruction:

Count the jellyfish and write the number



#### Teach jellyfish 'J' sound

#### 1. Instruction:

- a. Cross out words that have the 'j' sound in the beginning
- b. Circle words that have the 'j' sound in the middle
- c. Tick mark the words that have the 'j' sound at the end



Reject



Jar



**Pyjamas** 



Subject



Job



**Jam** 



Cage



**Badge** 




B

Fun with Jellyfish

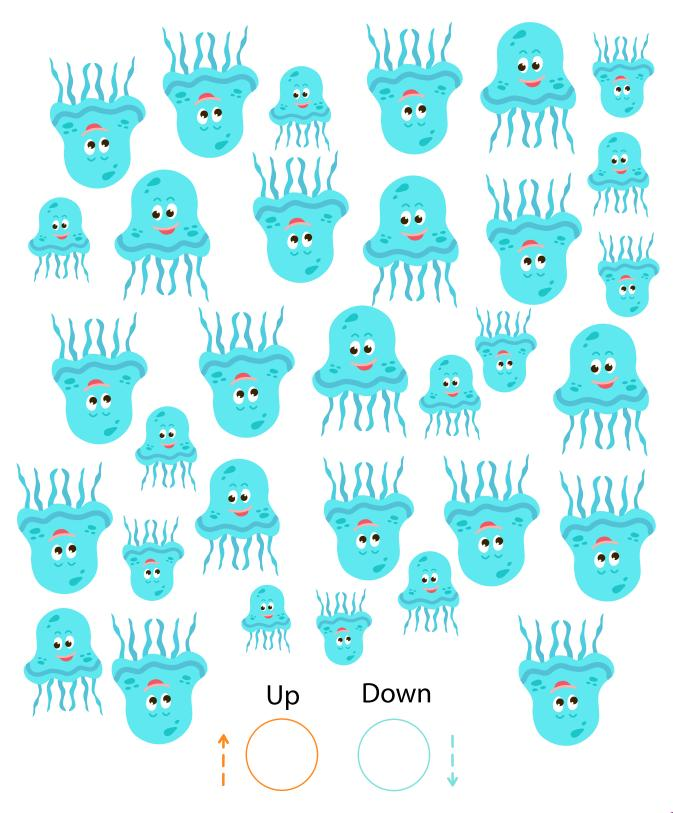
#### 1. Instruction:

Unscramble to find the word






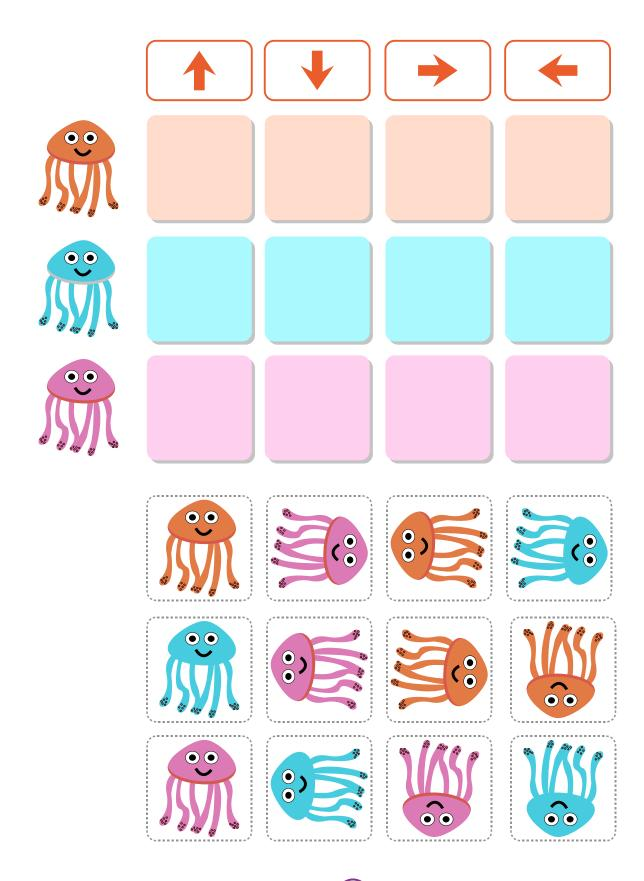
How many go up and how many go down?




Pair the jellyfish with their octopus friend of the same size




Cut and paste the jellyfish in the correct boxes



Spot three differences between the two images below



Spot five differences between the two images below



Make your own Jellyfish

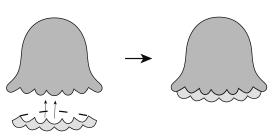
#### 1. Instruction:


Make your own jellyfish by cutting and glueing the parts together



### TIP

Parts circled with dashed lines are glued under another part of the puzzle









Colour me!

#### 1. Instruction:

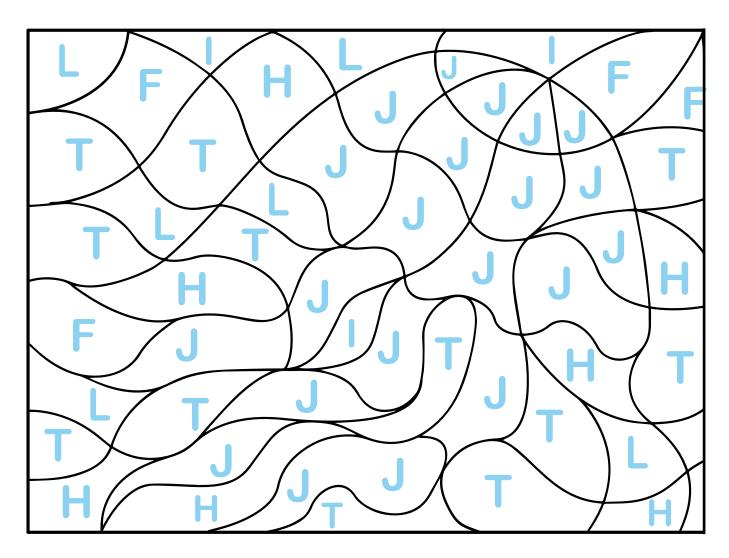
Colour the picture with your favourite colours



Colour the picture with your favourite colours



Find and colour all the 'J's with your favourite colours to find the hidden object



### **Bonus**

## **Stickers**





### **Bonus**

### **Stickers**





### **SOLUTIONS**

### **Activity 4**

1.






## **SOLUTIONS**

### **Activity 7**

**5.** 



6.





## **SOLUTIONS**

### **Activity 9**

3.

