



Dear Student!

Welcome to BYJU'S Friday Funday!

We are excited to introduce a new series on the Alphabet, which makes practising your ABCs a lot of fun. It has simple learning activities centred around one letter every week.

In this edition, we shall have fun with the letter 'K'.

Let's get started!

Activity 1:	All about 'K'	2
Activity 2:	Writing 'K' for kitchen	4
Activity 3:	Help in the kitchen	6
Activity 4:	K for kitchen and?	9
Activity 5:	Kitchen Magic!	11
Activity 6:	Learn K sound in the kitchen	15
Activity 7:	Let's have some kitchen fun!	16
Activity 8:	Colour me!	19

Bonus - Stickers included

All about 'K'






Find and colour 'K' and 'k' 10 Join the dots 39 ● 38 [•] 36 **•** 16 33● 18 32 **•** ● 20 31[•]

Writing 'K' for kitchen

1. Instruction:

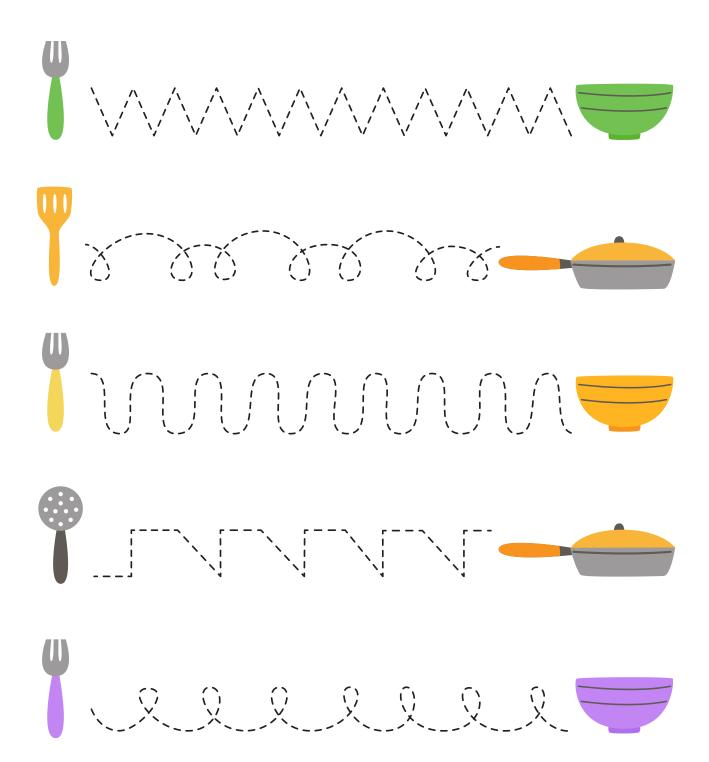
Trace the letter 'K' to practise your writing skills







Bring the utensil pairs together by tracing the path



Help in the kitchen

1. Instruction:

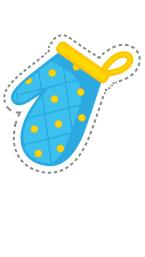
Remove the objects that do not belong in a kitchen



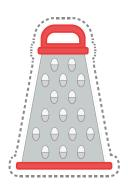


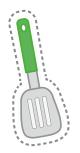
Help the chef organise her kitchen by matching the cutouts with their respective places



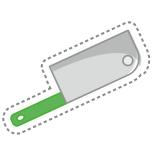




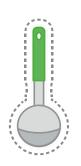


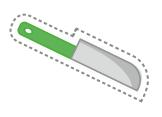


















K for kitchen... and?

1. Instruction:

Sort the words into their correct buckets





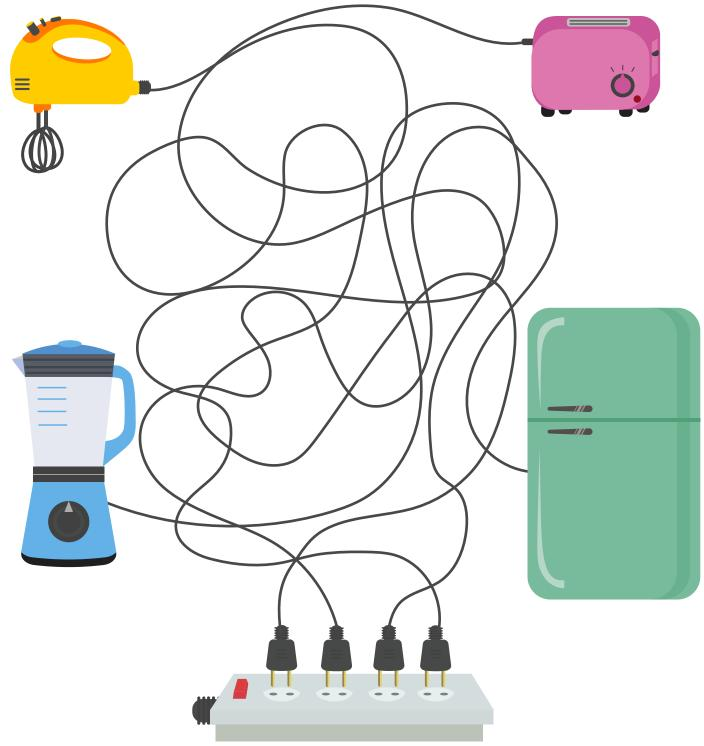




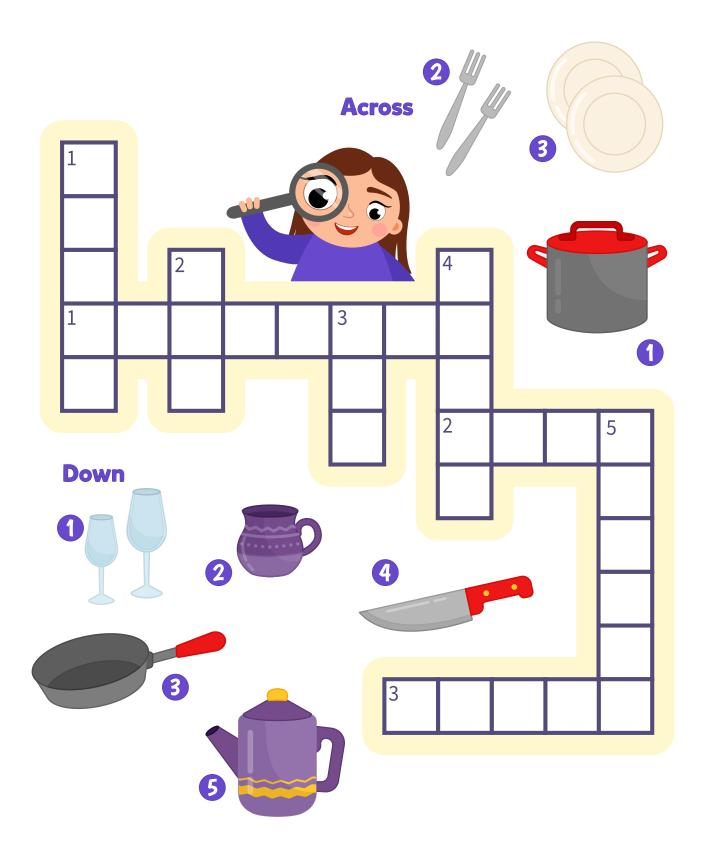
Kitchen Magic!

1. Instruction:

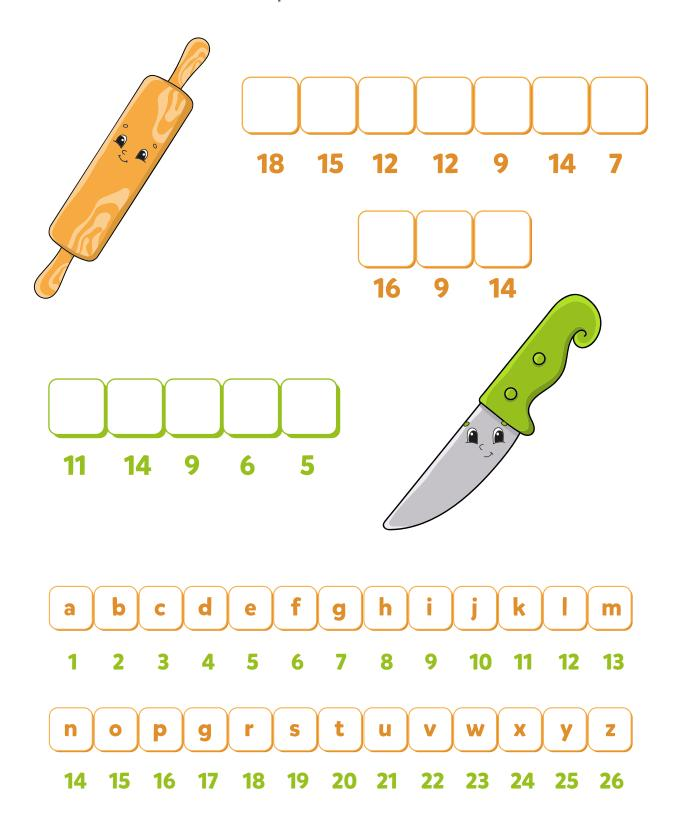
Help the chef understand which equipment is plugged into which electrical socket



Solve the crossword puzzle



Complete the word by matching the numbers to the letters of the alphabet



Place the kitchenware in empty boxes so that each row or column has only one of a kind













Learn K sound in the kitchen

1. Instruction:

- a. Cross out words that have the 'k' sound in the beginning
- b. Circle words words that have the 'k' sound in the middle
- c. Tick mark the words that have the 'k' sound at the end



Kit



Pink




Truck



Chicken



Kettle



Rocket



Shark



Bucket



Kitten



Let's have some kitchen fun!

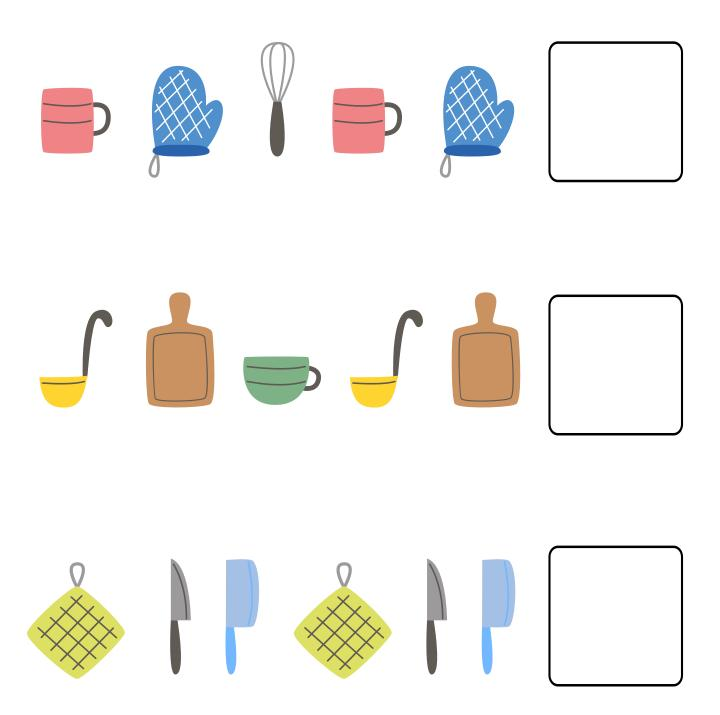
1. Instruction:

Spot twelve food items in the image below

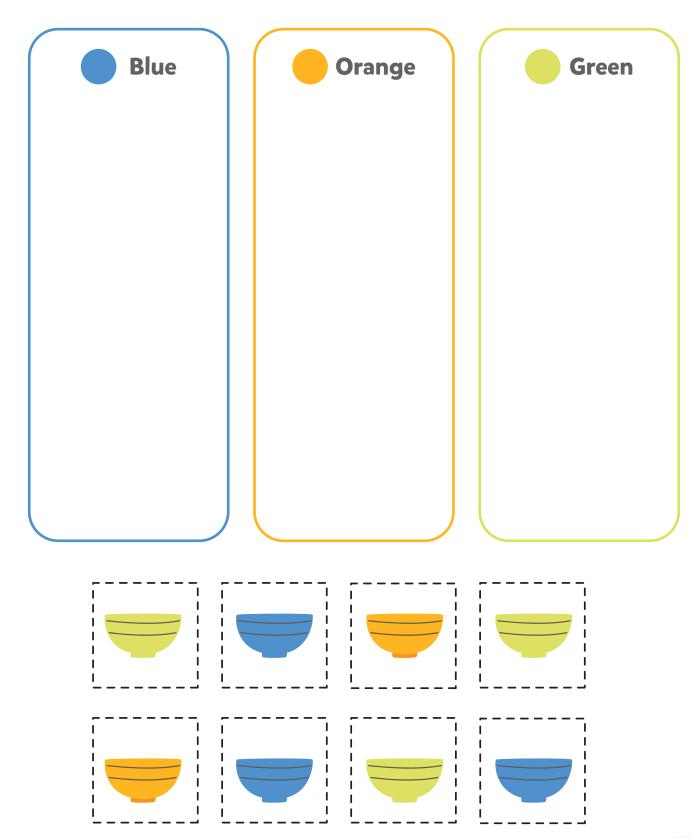




Complete the pattern by finding out what comes next



Sort the bowls by colour




Colour me!

1. Instruction:

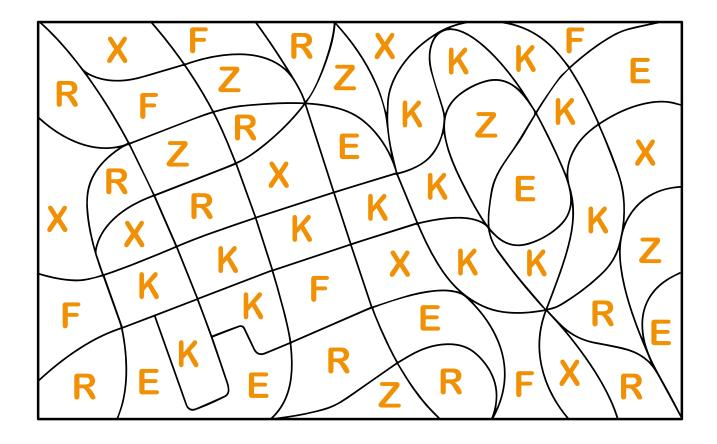
Colour the picture with your favourite colours



Colour the picture with your favourite colours



Find and colour all the K cells to find the hidden object



Bonus

Stickers





Activity 4

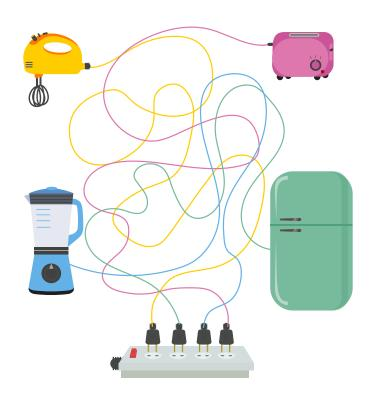
1.

ACTION WORDS ANIMALS & BIRDS 1. Keep 2. Kick 1. Kangaroo 2. Koala 3. Kit 4. Knead 3. Kite 4. Kiwi 9 DESCRIBING WORDS 1. Kind **THINGS** 2. Keen 3. Known 1. Knife 4. Knowledgeable 2. Karate 3. Key 4. Knot




Activity 5

1.

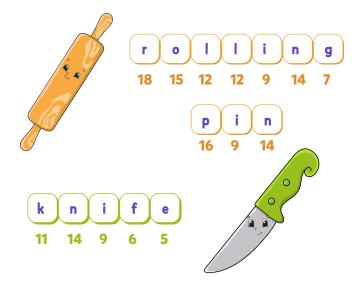


2.





3.



4.





Activity 8

3.

