



Dear Student!

Welcome to BYJU'S Friday Funday!

We are excited to introduce a new series on the Alphabet, which makes practising your ABCs a lot of fun. It has simple learning activities centred around one letter every week.

In this edition, we shall have fun with the letter 'L'.

Let's get started!

Activity 1:	All about 'L'	2
Activity 2:	Writing 'L' for Lion	4
Activity 3:	Shapes with Lion	6
Activity 4:	'L' words like Lion	9
Activity 5:	Magic with Lions	11
Activity 6:	Learn L sound with Lion	16
Activity 7:	Fun with Lions	17
Activity 8:	Colour me!	20

Bonus - Stickers included

All about 'L'






4 Find and colour the letter 'L' Join the dots 22 21 • 2 3 20 ● 19 • 18 ● 17 ● • 16 12



Writing 'L' for Lion


1. Instruction:

Trace the letter 'L' to practise your writing skills





Practise your handwriting skills with the lion



Shapes with the Lion


1. Instruction:

How many of each shape shown below are there in the lion?





Find the two pairs of identical lions



How many lions can you spot in the image?






'L' words like the Lion

1. Instruction:

Sort the words into their correct buckets










Magic with Lions

1. Instruction:

Help this lion go meet his friend by following

the given pattern








Spot five differences between these two images




Match the lion to its shadow






How many lions are heading left and how many are heading right?



Solve the puzzle



Learn L sound with the Lion

1. Instruction:

- a. Cross out words that have the 'l' sound in the beginning
- b. Circle words words that have the 'l' sound in the middle
- c. Tick mark the words that have the 'l' sound at the end






Fun with Lions

1. Instruction:

Help this lion fill in the missing numbers






How many lions do you see in this image?




Help the lions understand where to jump



Colour me!

1. Instruction:


Colour the picture with your favourite colours



Colour the picture with your favourite colours



Find and colour all the L cells to find the hidden object



Bonus

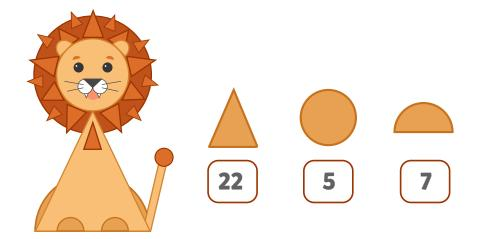
Stickers






Activity 3

1.



2.



3. 21 Lions




Activity 4



Activity 5

1.






2.



3.





4. Right - 11 Left - 10

PRIDE

Activity 8