

Friday Funday





Dear Student!

Welcome to BYJU'S Friday Funday!

It has simple learning activities to last you the whole weekend.

Let's get started!



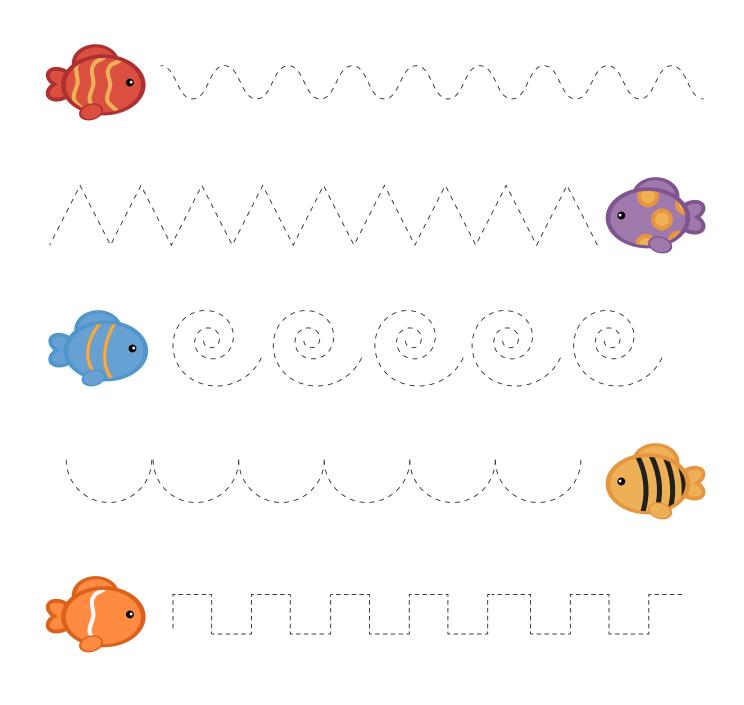


Bonus :	Stickers included	17
Activity 12:	Colour me!	15
Activity 11:	What's my name?	14
Activity 10:	Treasure hunt	13
Activity 9:	Count me	12
Activity 8:	The missing parts	11
Activity 7:	Left or right?	10
Activity 6:	Patterns	9
Activity 5:	One of a kind	8
Activity 4:	The shadow game	7
Activity 3:	Spot the differences	5
Activity 2:	Parts of a Fish	4
Activity 1:	Handwriting practise	3

Handwriting practise

1. Instruction:

Trace the lines to practise your handwriting

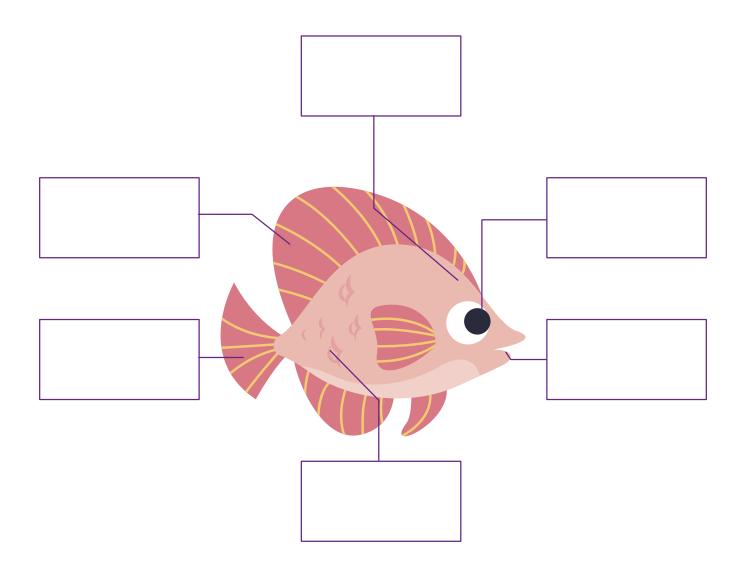




Parts of a Fish

1. Instruction:

Identify and match the body parts of the fish



Head	Eye	Mouth
Scales	Tail	Fin




Spot the differences

1. Instruction:

Spot and circle ten differences between the two images








2. Instruction:

Spot and circle ten differences between the two images







The shadow game

Instruction:

Match the fish with their correct shadow




































One of a kind

1. Instruction:

Circle the ones that do NOT have a matching pair





Patterns

Instruction:

Complete the pattern by identifying what fish comes next




















































































Left or right?

1. Instruction:

Count and write the number of fish moving left and the number of fish moving right








The missing parts


1. Instruction:

Match the fish with their missing parts





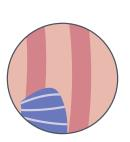














Count me

1. Instruction:

Count and tick the correct number


































Treasure hunt

1. Instruction:

Help this fish reach the shiny pearl






What's my name?

1. Instruction:

Rearrange the letters to find out the name of this fish




F O G D I S H L



Colour me!

1. Instruction:

Complete the picture by adding your favourite colours



Instruction: 2. Colour by numbers

Bonus Stickers



















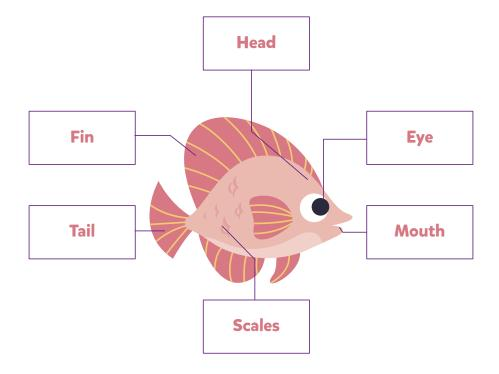




SOLUTIONS

Activity 2

2.



Activity 3

1.





SOLUTIONS


Activity 3


2.





Activity 4

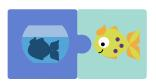
1.





















SOLUTIONS

Activity 5

1.

