

Friday Funday

General Knowledge | Reading & Writing Activities | Maths Exercises

Hello young learners!

I am Mila from the Disney.BYJU'S Early Learn App, where I share all my adventures in Ordinary County!

Do you know that I have a secret? Not even my brother, Ezra, knows about it!

I am a superhero who goes by the name **Kid Inc.** I wear a badge that glows and alerts me whenever there is any trouble!

But when I am back to being Mila, I read books, explore the world and do my homework, just like you! Would you like to help me finish it?

You can also join Miss Mala, Miss Meridiem and Officer Michael for more fun learning activities!

Let's go!



Λ		1/	17	1 .	1
A		V			

Mila Explains Collage

3

ACTIVITY 2

Maths With Miss Mala!

8

ACTIVITY 3

Mental Gymnastics With Miss Meridiem

10

ACTIVITY 4

Collages With Officer Michael

12

ACTIVITY 5

Fun With Ezra!

15

BONUS

Stickers

19



Mila Explains Collage



Collages are a lot of fun and are enjoyed by all-from children to grown-ups. Glueing things like photos, images or even fabric pieces together to create a collage is not new to us. We have either done it ourselves or have seen someone else do it. However, this art of collage has more to it than just glueing things together.









Collage is both an art form and a way to make art. Pieces of different things, like photos, cloth, paper and ribbons, are put together and stuck on a surface like paper or canvas to make a collage.







Collage has a long history. Long back, around the 12th century, Chinese and Japanese people used to glue colourful papers to various objects and seal them using **lacquer** to make them last longer. When this art reached **mediaeval** Europe, they started adding shells, gemstones, as well. By the 18th century, it had become a popular **pastime**. These objects were used for decoration.

Lacquer (noun) - A liquid that is put on a surface like metal or wood to make it hard and shiny.

Mediaeval (adjective) - Connected with the Middle Ages (about AD 1000 to AD 1450)

Pastime (noun) - Something that people do when they are not working

Pablo Picasso's work in 1912 named 'Still-Life with Chair-Caning' is considered the first example of collage in fine arts. He used a printed cloth and a rope in this painting. Later, he started using newspaper cutouts in his art. This showed everyone that everyday things and objects have their own special place in art.







Collage has helped everyone understand that anyone can make art, and it can come from unexpected places. When the collage-makers experiment with various materials, styles and colours, it helps them conceive fresh concepts that are difficult to explain in words. It also helps people understand common elements among things that seem unrelated. Overall, collages are a super fun way to express yourself-whether you are an artist or not!

REFERENCE:

https://www.oxfordlearnersdictionaries.com/
https://www.tate.org.uk/art/art-terms/c/collage
https://www.britannica.com/art/collage
https://www.theartstory.org/definition/collage/
https://arl.human.cornell.edu/PAGES_Delft/Collage_deeper.pdf
https://csmt.uchicago.edu/glossary2004/collage.htm

Retrieved on 06 March 2023





Instruction: Read the passage and answer the following questions

1. Collage is only	for children.	
a. True	b. False	c. Can't say
2. Which one of t	the following statements	is true?
a. Collage has	a long history.	
b. Collage was	a popular pastime in the 1	18th century.
c. Both A and I	В	
3. Collages can b	e made by	•
a. Artists	b. Children	c. Anyone
4. Collages chan	ged the way people looke	d at art.
a. True	b. False	c. Can't say
5. Picasso's work	c in	, a Still-Life with
Chair-Caning,	was the first collage in fir	ne arts.
a. 1922	b. 1912	c. 1921



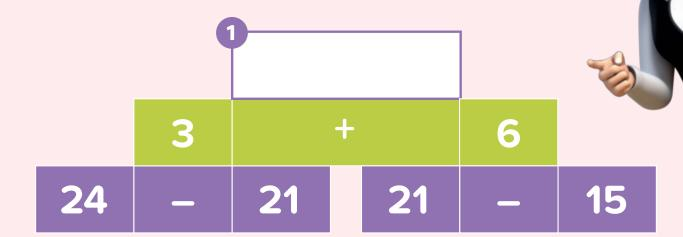


Maths With Miss Mala!

Instruction: Solve the following equation pyramids

For example :		40				
	20	+			20	
90	_	70		70	_	50

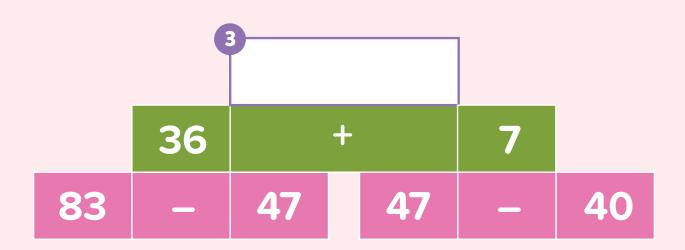
$$90 - 70 = 20$$
 $70 - 50 = 20$
 $20 + 20 = 40$

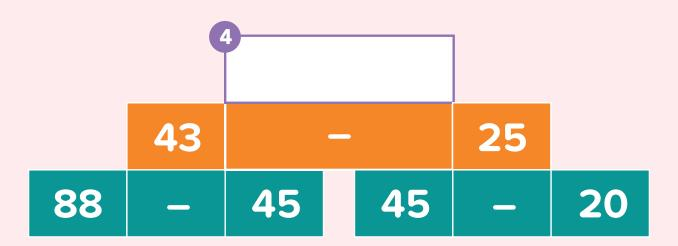






	23		+		8	
61	_	38		38	_	30










Mental Gymnastics With Miss Meridiem


1. Instruction: Which one of the following cubes CANNOT be made using this unfolded cube?

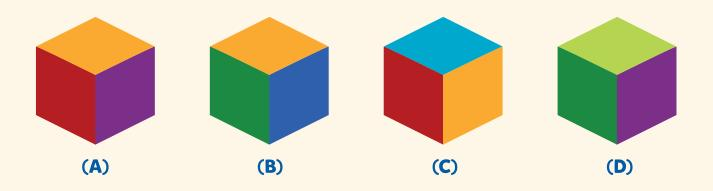






2. Instruction: Which one of the following cubes CANNOT be made using this unfolded cube?









Collages With Officer Michael



Instruction: Your parents want to redesign your room. Here are the two collages sent by the person who is going to do the work. Which one do you choose and why?




















Is there something you wish you could change?
If you were making this collage, what would put in or leave out?





Fun With Ezra

Instruction: Spot five differences between the two images










Instruction: Make your own mushroom pizza by cutting and glueing these pieces together















Instruction: Fill this image with your favourite colours







BONUS STICKERS

















SOLUTIONS

ACTIVITY 1

1. b. False

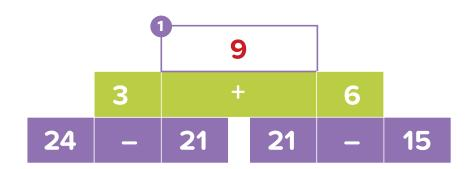
2. c. Both A and B

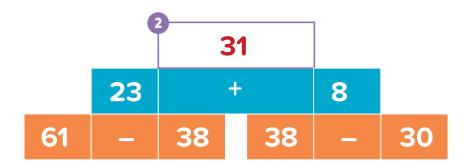
3. c. Anyone

4. a. True

5. b. 1912

ACTIVITY 2 __



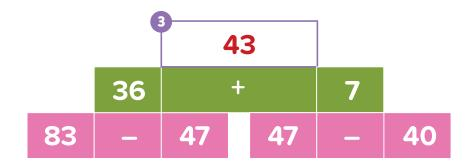


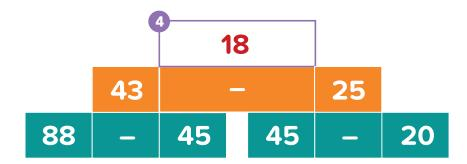




SOLUTIONS

ACTIVITY 2 ____





ACTIVITY 3 ____









SOLUTIONS

ACTIVITY 5 ____

